

### CERTIFICATE OF ANALYSIS FOR

## Copper-Cobalt Ore (Democratic Republic of the Congo) CERTIFIED REFERENCE MATERIAL

# OREAS 555



### TABLE OF CONTENTS

NTRODUCTION	.8
SOURCE MATERIAL	.8
PERFORMANCE GATES	.9
COMMINUTION AND HOMOGENISATION PROCEDURES	.9
PHYSICAL PROPERTIES	.9
ANALYTICAL PROGRAM	.10
STATISTICAL ANALYSIS	.10
Homogeneity Evaluation	.16
PARTICIPATING LABORATORIES	.17
PREPARER AND SUPPLIER	.22
METROLOGICAL TRACEABILITY	.22
COMMUTABILITY	.22
NTENDED USE	.23
STABILITY AND STORAGE INSTRUCTIONS	.23
NSTRUCTIONS FOR CORRECT USE	.24
HANDLING INSTRUCTIONS	.25
_EGAL NOTICE	.25
DOCUMENT HISTORY	.25
QMS ACCREDITATION	.25
CERTIFYING OFFICER	.25
REFERENCES	.26
APPENDIX	.26

### LIST OF TABLES

Table 1. Certified Values and Performance Gates for OREAS 555	3
Table 2. Indicative Values for OREAS 555	7
Table 3. Physical properties of OREAS 555	9
Table 4. 95% Confidence & Tolerance Limits for OREAS 555	.11

### LIST OF FIGURES

Figure 1. Co by 4-acid digestion in OREAS 555	18
Figure 2. Co by Peroxide Fusion in OREAS 555	19
Figure 3. Cu by 4-acid digestion in OREAS 555	20
Figure 4. Cu by Peroxide Fusion in OREAS 555	21



Absolute Standard DeviationsRelative Standard QerialSolution<								<b>D</b> .1."	01	<b>F</b> 0/		
Value         1SD         2SD         2SD         3SD         3SD         1RSD         2RSD         3RSD         Low         High           Borate Fusion-XF           Al <sub>2</sub> O <sub>2</sub> , w1,%         7.75         0.093         7.57         7.94         7.47         8.03         1.20%         2.39%         3.53%         5.54%         8.14           Bo.2 ppm         683         7.8         527         840         918         11.45%         22.90%         34.34%         6.49         717           Co, w1,%         1.13         0.027         1.08         1.18         1.05         1.21         2.38%         4.77%         7.15%         1.07         1.19           Cr_2O <sub>2</sub> ppm         97         2.22         5.4         1.41         3.50         1.43         1.61         1.45%         2.90%         4.45%         1.07         1.39           Cr_2O <sub>2</sub> ppm         1.57         0.42         1.49         1.66         1.45         1.70         2.79%         5.39%         8.04%         1.50         1.65           K2O, w1,%         1.57         0.42         1.59         1.48         1.61         1.44%         2.85         4.34%         5.61           MgO, w	Constituent			Absolute	Standard	Deviations	6	Relative	Standard D	eviations	5% w	Indow
Al <sub>2</sub> O <sub>3</sub> , wt.%         7.75         0.093         7.57         7.94         7.47         8.03         1.20%         2.39%         3.59%         7.36         8.14           BaO, ppm         683         78         527         840         449         918         11.45%         2.20%         34.34%         649         717           CaO, wt.%         4.36         0.075         4.21         4.51         4.14         4.58         1.71%         3.43%         5.14%         4.14         4.58           Co, wt.%         1.33         0.0027         1.08         1.18         1.05         1.21         2.38%         4.77%         7.15%         1.07         1.07         1.19           Co, wt.%         1.57         0.042         1.49         1.66         1.45         1.70         2.70%         5.39%         8.09%         1.50         1.55           Mo, wt.%         0.104         0.002         1.50         1.54         0.012         1.50         1.54         1.41         4.79%         9.58%         1.437%         0.095         0.105           Mo, wt.%         0.104         0.007         0.108         0.101         0.146         0.45%         0.408         0.409	Constituent	Value	1SD					1RSD	2RSD	3RSD	Low	High
BaO, ppm         683         78         527         840         449         918         11.45%         22.0%         34.34%         649         717           CaO, w1%         1.13         0.075         4.21         4.51         4.14         4.58         1.71%         3.43%         64.9         717           CaO, w1%         1.13         0.027         1.08         1.18         1.05         1.21         2.38%         4.77%         7.15%         1.07         1.19           CaO, w1%         2.28         0.050         2.18         2.38         2.13         2.43         2.21%         4.41%         6.62%         2.17         2.39           Fe_OS, w1%         1.57         0.042         1.49         1.66         1.45         1.70         2.70%         5.39%         8.09%         1.60         1.65           KgO, w1%         1.54         0.002         1.50         1.48         1.61         1.45%         2.90%         8.09%         1.165         1.66         4.9         7.11         4.35%         4.29%         6.44         7.11           MgO, w1%         6.16         0.022         6.280         5.95%         6.344         1.05%         2.09%         3.14% <td>Borate Fusion</td> <td>XRF</td> <td></td>	Borate Fusion	XRF										
	$AI_2O_3$ , wt.%			7.57	7.94	7.47			2.39%		7.36	
$ \begin{array}{c c c c c c c c c c c c c c c c c c c $	BaO, ppm	683	78	527	840	449	918	11.45%	22.90%	34.34%	649	717
Cr2O3, ppm         97         22         54         141         32         162         22.26%         44.53%         66.79%         92         102           Cu, wt%         2.28         0.050         2.18         2.38         2.13         2.43         2.21%         4.41%         6.62%         2.17         2.39           Fe_O3, wt%         1.57         0.042         1.49         1.66         1.45         1.70         2.70%         5.39%         4.35%         1.61         1.65           K_Q, wt%         1.54         0.097         6.58         6.97         6.49         7.07         1.43%         2.85%         4.28%         6.44         7.11           MnO, wt%         0.100         0.005         0.090         0.109         0.085         0.114         4.79%         9.58%         14.37%         0.095         0.105           So, wt%         0.124         0.007         0.19         0.38         0.01         0.146         6.00%         12.09%         3.14%         6.84.3         6.45.9           So, wt%         1.88         0.77         2.80         5.76%         8.64%         0.46.9         9.29           Solo, wt%         0.438         0.013	CaO, wt.%	4.36	0.075	4.21	4.51	4.14	4.58	1.71%	3.43%	5.14%	4.14	4.58
	Co, wt.%	1.13	0.027	1.08	1.18	1.05	1.21	2.38%	4.77%	7.15%	1.07	1.19
$ \begin{array}{c c c c c c c c c c c c c c c c c c c $	Cr <sub>2</sub> O <sub>3</sub> , ppm	97	22	54	141	32	162	22.26%	44.53%	66.79%	92	102
$K_{20}$ , wt.%1.540.0221.501.591.481.611.45%2.90%4.35%1.471.62MgO, wt.%6.780.0976.586.976.497.071.43%2.85%4.28%6.447.11MnO, wt.%0.1000.0050.0900.1090.0850.1144.79%9.58%14.37%0.0950.105 $P_{20}$ , wt.%0.1240.0070.1090.1380.1010.1466.00%12.00%18.00%0.1170.130SiO2, wt.%61.510.64460.2262.8059.5863.441.05%2.09%3.14%56.2%2.682.682.98SiO, wt.%0.4380.0130.4130.4630.4000.4762.88%57.6%8.64%0.4160.460Tiop, wt.%0.4380.0130.4130.4630.4000.4762.88%5.76%8.64%0.4160.460Infrared Combustion10.110.430.4630.4000.4762.88%5.76%8.64%0.4160.460Nt.%1.110.0341.041.181.011.213.04%6.09%9.13%1.051.17Suphuric Acid To2.280.0392.202.362.162.391.71%3.41%5.12%2.162.39Nt.%0.4690.0400.3880.5500.3480.5908.62%17.25%25.87%0.4450.492C, wt.%0.4690.	Cu, wt.%	2.28	0.050	2.18	2.38	2.13	2.43	2.21%	4.41%	6.62%	2.17	2.39
MgO, wt.%         6.78         0.097         6.58         6.97         6.49         7.07         1.43%         2.85%         4.28%         6.44         7.11           MnO, wt.%         0.100         0.005         0.090         0.109         0.085         0.114         4.79%         9.58%         14.37%         0.095         0.105           P_OS, wt.%         0.124         0.007         0.109         0.138         0.101         0.146         6.00%         12.09%         13.14%         58.43         64.59           SO <sub>3</sub> , wt.%         2.82         0.053         2.72         2.93         2.66         2.98         18.7%         3.75%         5.62%         2.68         2.96           SO <sub>2</sub> , wt.%         0.438         0.013         0.413         0.463         0.400         0.476         2.88%         5.76%         8.64%         0.416         0.460           Thremegravity         U         U         0.438         0.403         0.401         0.476         2.88%         5.76%         8.64%         0.416         0.460           Thremegravity         U         U         1.37         1.38         19.28%         3.61%         5.76%         8.62%         17.25%         2.61% <td>Fe<sub>2</sub>O<sub>3</sub>, wt.%</td> <td>1.57</td> <td>0.042</td> <td>1.49</td> <td>1.66</td> <td>1.45</td> <td>1.70</td> <td>2.70%</td> <td>5.39%</td> <td>8.09%</td> <td>1.50</td> <td>1.65</td>	Fe <sub>2</sub> O <sub>3</sub> , wt.%	1.57	0.042	1.49	1.66	1.45	1.70	2.70%	5.39%	8.09%	1.50	1.65
$ \begin{array}{ c c c c c c c c c c c c c c c c c c c$			0.022	1.50	1.59	1.48		1.45%	2.90%	4.35%	1.47	1.62
$ \begin{array}{c c c c c c c c c c c c c c c c c c c $	MgO, wt.%	6.78	0.097	6.58	6.97	6.49	7.07	1.43%	2.85%	4.28%	6.44	7.11
	MnO, wt.%	0.100	0.005	0.090	0.109	0.085	0.114	4.79%	9.58%	14.37%	0.095	0.105
		0.124	0.007	0.109	0.138		0.146	6.00%	12.00%	18.00%	0.117	0.130
SrO, ppm8817541213713819.28%38.56%57.85%8.392TiO2, wt.%0.4380.0130.4130.4630.4000.4762.88%5.76%8.64%0.4160.460ThermogravimetryLO1 <sup>100</sup> , wt.%8.950.4618.029.877.5610.335.16%10.31%15.47%8.509.39Infrared ComputationC, wt.%8.950.4618.029.877.5610.335.16%10.31%15.47%8.509.39Infrared ComputationC, wt.%2.280.0392.202.362.162.391.71%3.41%5.12%2.162.39S, wt.%1.110.0341.041.181.011.213.04%6.09%9.13%1.051.17Sulphuric Acid 5% LeachCo, wt.%0.4690.0400.3880.5500.3480.5908.62%17.25%25.87%0.4450.492Cu, wt.%0.4770.0430.3900.5640.3470.6079.11%18.21%27.32%0.4530.501Peroxide FuseAlg. ppm<1INDINDINDINDINDINDINDINDINDINDAlg. ppm<1INDINDINDINDINDINDINDINDINDI			0.644	60.22	62.80	59.58	63.44		2.09%	3.14%	58.43	64.59
TiO2, wt.%0.4380.0130.4130.4630.4000.4762.88%5.76%8.64%0.4160.460ThermogravimetryLO11000, wt.%8.950.4618.029.877.5610.335.16%10.31%15.47%8.509.39Infrared CombustionC, wt.%2.280.0392.202.362.162.391.71%3.41%5.12%2.162.39S, wt.%1.110.0341.041.181.011.213.04%6.09%9.13%1.051.17Sulphuric Acid 5% LeachCo, wt.%0.4690.0400.3880.5500.3480.5908.62%17.25%25.87%0.4450.492Cu, wt.%0.4690.0400.3880.5500.3480.5908.62%17.25%25.87%0.4450.492Cu, wt.%0.4690.0400.3880.5500.3480.5908.62%17.25%25.87%0.4450.492Cu, wt.%0.4690.0400.3880.5500.3480.5908.62%17.25%25.87%0.4450.492Cu, wt.%0.4690.0400.3880.5500.3480.5908.62%17.25%25.87%0.4450.492Cu, wt.%0.4690.0400.3880.5500.3480.5908.62%17.25%25.87%0.4450.492 <th< td=""><td>SO<sub>3</sub>, wt.%</td><td></td><td>0.053</td><td></td><td>2.93</td><td>2.66</td><td>2.98</td><td>1.87%</td><td>3.75%</td><td>5.62%</td><td>2.68</td><td>2.96</td></th<>	SO <sub>3</sub> , wt.%		0.053		2.93	2.66	2.98	1.87%	3.75%	5.62%	2.68	2.96
Thermogravimetry           LOI <sup>1000</sup> , wt.%         8.95         0.461         8.02         9.87         7.56         10.33         5.16%         10.31%         15.47%         8.50         9.39           Infrared Combustion	SrO, ppm	88	17	54	121	37	138	19.28%	38.56%	57.85%	83	92
LOI <sup>1000</sup> , wt.%         8.95         0.461         8.02         9.87         7.56         10.33         5.16%         10.31%         15.47%         8.50         9.39           Infrared Combustion	TiO <sub>2</sub> , wt.%	0.438	0.013	0.413	0.463	0.400	0.476	2.88%	5.76%	8.64%	0.416	0.460
Infrared Combustion           C, wt.%         2.28         0.039         2.20         2.36         2.16         2.39         1.71%         3.41%         5.12%         2.16         2.39           S, wt.%         1.11         0.034         1.04         1.18         1.01         1.21         3.04%         6.09%         9.13%         1.05         1.17           Sulphuric Acid 5% Leach         Co, wt.%         0.469         0.040         0.388         0.550         0.348         0.590         8.62%         17.25%         25.87%         0.445         0.492           Cu, wt.%         0.881         0.053         0.776         0.987         0.723         1.039         5.98%         11.97%         17.95%         0.837         0.925           Sulphuric Acid 10% Leach         Co, wt.%         0.477         0.043         0.390         0.564         0.347         0.607         9.11%         18.21%         27.32%         0.453         0.501           Peroxide Fusion ICP		netry	T		1	1		1		1	1	1
C, wt.%2.280.0392.202.362.162.391.71%3.41%5.12%2.162.39S, wt.%1.110.0341.041.181.011.213.04%6.09%9.13%1.051.17Sulphuric Acid 5% LeachCo, wt.%0.4690.0400.3880.5500.3480.5908.62%17.25%25.87%0.4450.492Cu, wt.%0.4690.0400.3880.5500.3480.5908.62%17.25%25.87%0.4450.492Cu, wt.%0.4690.0400.3880.5500.3480.5908.62%17.25%25.87%0.4450.492Cu, wt.%0.4670.0330.7760.9870.7231.0395.98%11.97%17.95%0.8370.925Sulphuric Acid 10% LeachCo, wt.%0.4770.0330.3900.5640.3470.6079.11%18.21%27.32%0.4530.501Percise FusionCo, wt.%0.4770.0330.3664.253.764.352.41%4.83%7.24%3.854.25Ag, ppm<1INDINDINDINDINDINDINDINDINDINDAg, ppm<19.1924.13182213386.96%13.92%29.92%33.436.9B, ppm27919	LOI <sup>1000</sup> , wt.%	8.95	0.461	8.02	9.87	7.56	10.33	5.16%	10.31%	15.47%	8.50	9.39
S, wt.%1.110.0341.041.181.011.213.04%6.09%9.13%1.051.17Sulphuric Acid 5% LeachCo, wt.%0.4690.0400.3880.5500.3480.5908.62%17.25%25.87%0.4450.492Cu, wt.%0.8810.0530.7760.9870.7231.0395.98%11.97%17.95%0.8370.9450.492Sulphuric Acid 10% LeachCo, wt.%0.44770.0430.0300.5640.3470.6079.11%18.21%27.32%0.4530.6370.925Sulphuric Acid 10% LeachPeroxide FusionCo, wt.%0.44770.0430.3900.5640.3470.6079.11%18.21%27.32%0.4530.6330.501Peroxide Fusion0.44770.0430.3900.5640.3470.6079.11%18.21%27.32%0.4530.501Ag, ppm<1INDINDINDINDINDINDINDINDINDINDINDAl, wt.%4.050.0983.864.253.764.352.41%4.83%7.24%3.854.25As, ppm279192413182213386.96%13.92%20.88%265293B, ppm279192413182215.739.83%19.66%29.49%4.20<	Infrared Comb	oustion	•		1							
Sulphuric Acid 5% LeachCo, wt.%0.4690.0400.3880.5500.3480.5908.62%17.25%25.87%0.4450.492Cu, wt.%0.8810.0530.7760.9870.7231.0395.98%11.97%17.95%0.8370.925Sulphuric Acid 10% LeachCo, wt.%0.4770.0430.3900.5640.3470.6079.11%18.21%27.32%0.4530.501Peroxide Fusion ICPAg. ppm<1IND </td <td></td> <td></td> <td>0.039</td> <td>2.20</td> <td>2.36</td> <td>2.16</td> <td>2.39</td> <td>1.71%</td> <td>3.41%</td> <td>5.12%</td> <td>2.16</td> <td></td>			0.039	2.20	2.36	2.16	2.39	1.71%	3.41%	5.12%	2.16	
Co, wt.%0.4690.0400.3880.5500.3480.5908.62%17.25%25.87%0.4450.492Cu, wt.%0.8810.0530.7760.9870.7231.0395.98%11.97%17.95%0.8370.925Sulphuric Acid 10% LeachCo, wt.%0.4770.0430.3900.5640.3470.6079.11%18.21%27.32%0.4530.501Peroxide Fusion ICPAg. ppm< 1IND<	S, wt.%	1.11	0.034	1.04	1.18	1.01	1.21	3.04%	6.09%	9.13%	1.05	1.17
Cu, wt.%0.8810.0530.7760.9870.7231.0395.98%11.97%17.95%0.8370.925Sulphuric Acid 10% LeachCo, wt.%0.4770.0430.3900.5640.3470.6079.11%18.21%27.32%0.4530.501Peroxide Fusion ICPAg, ppm<1	Sulphuric Aci	d 5% Leach	ľ		1	1		1		1	1	1
Sulphuric Acid 10% LeachCo, wt.%0.4770.0430.3900.5640.3470.6079.11%18.21%27.32%0.4530.501Peroxide Fusion ICPAg, ppm<1INDIN	Co, wt.%	0.469	0.040	0.388	0.550	0.348	0.590	8.62%	17.25%	25.87%	0.445	0.492
Co, wt.%0.4770.0430.3900.5640.3470.6079.11%18.21%27.32%0.4530.501Peroxide Fusion ICPAg, ppm<1IND	Cu, wt.%	0.881	0.053	0.776	0.987	0.723	1.039	5.98%	11.97%	17.95%	0.837	0.925
Peroxide Fusion ICPAg, ppm<1IND <t< td=""><td>Sulphuric Aci</td><td>(</td><td>h</td><td>1</td><td>1</td><td></td><td></td><td></td><td></td><td></td><td></td><td></td></t<>	Sulphuric Aci	(	h	1	1							
Ag, ppm< 1IND <t< td=""><td></td><td></td><td>0.043</td><td>0.390</td><td>0.564</td><td>0.347</td><td>0.607</td><td>9.11%</td><td>18.21%</td><td>27.32%</td><td>0.453</td><td>0.501</td></t<>			0.043	0.390	0.564	0.347	0.607	9.11%	18.21%	27.32%	0.453	0.501
Al, wt.%4.050.0983.864.253.764.352.41%4.83%7.24%3.854.25As, ppm35.23.5128.242.224.645.79.97%19.95%29.92%33.436.9B, ppm279192413182213386.96%13.92%20.88%265293Ba, ppm624315626875307185.01%10.03%15.04%593655Bi, ppm4.420.4353.555.293.125.739.83%19.66%29.49%4.204.65Ca, wt.%3.100.1102.883.322.773.433.55%7.09%10.64%2.953.26Ce, ppm631.4616659682.21%4.41%6.62%6067Co, wt.%1.140.0311.081.211.051.242.72%5.44%8.15%1.091.20Cr, ppm661439932510720.49%40.97%61.46%6369Cs, ppm1.650.1311.391.911.262.047.92%15.84%23.77%1.571.73	Peroxide Fusi	on ICP	1	1	1							
As, ppm35.23.5128.242.224.645.79.97%19.95%29.92%33.436.9B, ppm279192413182213386.96%13.92%20.88%265293Ba, ppm624315626875307185.01%10.03%15.04%593655Bi, ppm4.420.4353.555.293.125.739.83%19.66%29.49%4.204.65Ca, wt.%3.100.1102.883.322.773.433.55%7.09%10.64%2.953.26Ce, ppm631.4616659682.21%4.41%6.62%6067Co, wt.%1.140.0311.081.211.051.242.72%5.44%8.15%1.091.20Cr, ppm661439932510720.49%40.97%61.46%6369Cs, ppm1.650.1311.391.911.262.047.92%15.84%23.77%1.571.73		< 1	IND			IND	IND				IND	IND
B, ppm279192413182213386.96%13.92%20.88%265293Ba, ppm624315626875307185.01%10.03%15.04%593655Bi, ppm4.420.4353.555.293.125.739.83%19.66%29.49%4.204.65Ca, wt.%3.100.1102.883.322.773.433.55%7.09%10.64%2.953.26Ce, ppm631.4616659682.21%4.41%6.62%6067Co, wt.%1.140.0311.081.211.051.242.72%5.44%8.15%1.091.20Cr, ppm661439932510720.49%40.97%61.46%6369Cs, ppm1.650.1311.391.911.262.047.92%15.84%23.77%1.571.73	Al, wt.%											
Ba, ppm624315626875307185.01%10.03%15.04%593655Bi, ppm4.420.4353.555.293.125.739.83%19.66%29.49%4.204.65Ca, wt.%3.100.1102.883.322.773.433.55%7.09%10.64%2.953.26Ce, ppm631.4616659682.21%4.41%6.62%6067Co, wt.%1.140.0311.081.211.051.242.72%5.44%8.15%1.091.20Cr, ppm661439932510720.49%40.97%61.46%6369Cs, ppm1.650.1311.391.911.262.047.92%15.84%23.77%1.571.73	As, ppm				42.2	24.6	45.7	9.97%			33.4	
Bi, ppm4.420.4353.555.293.125.739.83%19.66%29.49%4.204.65Ca, wt.%3.100.1102.883.322.773.433.55%7.09%10.64%2.953.26Ce, ppm631.4616659682.21%4.41%6.62%6067Co, wt.%1.140.0311.081.211.051.242.72%5.44%8.15%1.091.20Cr, ppm661439932510720.49%40.97%61.46%6369Cs, ppm1.650.1311.391.911.262.047.92%15.84%23.77%1.571.73	B, ppm				318	221	338	6.96%	13.92%	20.88%	265	293
Ca, wt.%3.100.1102.883.322.773.433.55%7.09%10.64%2.953.26Ce, ppm631.4616659682.21%4.41%6.62%6067Co, wt.%1.140.0311.081.211.051.242.72%5.44%8.15%1.091.20Cr, ppm661439932510720.49%40.97%61.46%6369Cs, ppm1.650.1311.391.911.262.047.92%15.84%23.77%1.571.73												
Ce, ppm631.4616659682.21%4.41%6.62%6067Co, wt.%1.140.0311.081.211.051.242.72%5.44%8.15%1.091.20Cr, ppm661439932510720.49%40.97%61.46%6369Cs, ppm1.650.1311.391.911.262.047.92%15.84%23.77%1.571.73						3.12						
Co, wt.%1.140.0311.081.211.051.242.72%5.44%8.15%1.091.20Cr, ppm661439932510720.49%40.97%61.46%6369Cs, ppm1.650.1311.391.911.262.047.92%15.84%23.77%1.571.73	Ca, wt.%											
Cr, ppm         66         14         39         93         25         107         20.49%         40.97%         61.46%         63         69           Cs, ppm         1.65         0.131         1.39         1.91         1.26         2.04         7.92%         15.84%         23.77%         1.57         1.73												
Cs, ppm         1.65         0.131         1.39         1.91         1.26         2.04         7.92%         15.84%         23.77%         1.57         1.73												
	Cu, wt.%	2.27	0.061	2.15	2.39	2.09	2.45	2.68%	5.36%	8.04%	2.16	2.38
Dy, ppm         3.63         0.38         2.86         4.40         2.48         4.78         10.55%         21.10%         31.65%         3.45         3.81												
Er, ppm         2.16         0.198         1.76         2.55         1.56         2.75         9.17%         18.34%         27.52%         2.05         2.26	Er, ppm				2.55	1.56	2.75	9.17%			2.05	
Eu, ppm         0.72         0.056         0.61         0.83         0.55         0.89         7.73%         15.46%         23.19%         0.68         0.76												
Fe, wt.%         1.11         0.036         1.04         1.19         1.01         1.22         3.19%         6.39%         9.58%         1.06         1.17										9.58%		
Ga, ppm         12.0         1.17         9.6         14.3         8.5         15.5         9.76%         19.51%         29.27%         11.4         12.6           SL unit equivalents: ppm_parts per million = mg/kg = ug/g = 0.0001 wt % = 1000 pph_parts per hillion         parts per hillion         11.4         12.6											11.4	12.6

Table 1. Certified Values and Performance Gates for OREAS 555.

Note 1: intervals may appear asymmetric due to rounding.

Note 2: the number of decimal places quoted does not imply accuracy of the certified value to this level but are given to minimise rounding errors when calculating 2SD and 3SD windows.



Ormatiturent	Certified		Absolute	Standard	Deviation	5	Relative	Standard D	eviations	5% w	indow		
Constituent	Value	1SD	2SD Low	2SD High	3SD Low	3SD High	1RSD	2RSD	3RSD	Low	High		
Peroxide Fus	ion ICP cont	inued											
Gd, ppm	4.23	0.44	3.34	5.11	2.90	5.55	10.48%	20.95%	31.43%	4.01	4.44		
Ho, ppm	0.75	0.055	0.64	0.86	0.58	0.91	7.41%	14.81%	22.22%	0.71	0.78		
K, wt.%	1.32	0.058	1.20	1.43	1.14	1.49	4.38%	8.76%	13.14%	1.25	1.38		
La, ppm	34.8	2.04	30.7	38.9	28.7	40.9	5.86%	11.73%	17.59%	33.1	36.5		
Li, ppm	86	7.8	71	102	63	110	9.05%	18.09%	27.14%	82	91		
Lu, ppm	0.30	0.03	0.23	0.37	0.20	0.40	11.41%	22.83%	34.24%	0.28	0.31		
Mg, wt.%	4.06	0.058	3.94	4.18	3.89	4.24	1.43%	2.86%	4.29%	3.86	4.26		
Mn, wt.%	0.076	0.004	0.069	0.084	0.065	0.088	4.86%	9.72%	14.59%	0.073	0.080		
Nd, ppm	26.3	1.32	23.6	28.9	22.3	30.2	5.03%	10.05%	15.08%	25.0	27.6		
Ni, ppm	32.8	10.0	12.8	52.8	2.8	62.8	30.46%	60.92%	91.38%	31.2	34.5		
P, wt.%	0.055	0.005	0.046	0.065	0.041	0.070	8.72%	17.44%	26.16%	0.052	0.058		
Pb, ppm	14.0	3.3	7.5	20.6	4.2	23.9	23.35%	46.71%	70.06%	13.3	14.8		
Pr, ppm	7.05	0.478	6.09	8.00	5.61	8.48	6.79%	13.58%	20.36%	6.69	7.40		
Rb, ppm	58	2.0	54	62	52	64	3.40%	6.80%	10.20%	55	61		
S, wt.%	1.09	0.030	1.03	1.15	1.00	1.18	2.72%	5.43%	8.15%	1.03	1.14		
Sb, ppm	1.40	0.25	0.90	1.91	0.64	2.16	18.03%	36.06%	54.09%	1.33	1.47		
Sc, ppm	8.38	1.03	6.31	10.44	5.28	11.47	12.31%	24.62%	36.94%	7.96	8.80		
Si, wt.%	29.12	0.722	27.67	30.56	26.95	31.28	2.48%	4.96%	7.44%	27.66	30.57		
Sm, ppm	4.44	0.415	3.61	5.27	3.20	5.69	9.33%	18.67%	28.00%	4.22	4.67		
Sr, ppm	59	5.4	48	70	43	75	9.24%	18.48%	27.73%	56	62		
Ta, ppm	0.80	0.14	0.52	1.09	0.37	1.23	17.78%	35.56%	53.34%	0.76	0.84		
Tb, ppm	0.60	0.048	0.51	0.70	0.46	0.75	7.92%	15.83%	23.75%	0.57	0.63		
Th, ppm	8.17	0.371	7.43	8.91	7.06	9.28	4.53%	9.07%	13.60%	7.76	8.58		
Ti, wt.%	0.261	0.011	0.240	0.282	0.230	0.293	4.02%	8.05%	12.07%	0.248	0.274		
Tm, ppm	0.35	0.04	0.26	0.43	0.22	0.48	12.53%	25.06%	37.59%	0.33	0.36		
U, ppm	15.1	0.62	13.8	16.3	13.2	16.9	4.14%	8.28%	12.41%	14.3	15.8		
V, ppm	105	5	96	115	91	119	4.43%	8.85%	13.28%	100	111		
Y, ppm	20.7	1.67	17.4	24.1	15.7	25.7	8.05%	16.10%	24.15%	19.7	21.8		
Yb, ppm	2.07	0.30	1.47	2.67	1.17	2.97	14.51%	29.02%	43.53%	1.96	2.17		
Zn, ppm	43.5	8.7	26.1	60.9	17.4	69.6	20.03%	40.06%	60.10%	41.3	45.7		
*4-Acid Diges	tion												
Ag, ppm	0.321	0.033	0.254	0.387	0.221	0.420	10.32%	20.64%	30.97%	0.305	0.337		
Al, wt.%	4.07	0.122	3.83	4.31	3.70	4.44	3.01%	6.02%	9.03%	3.87	4.27		
As, ppm	36.1	1.99	32.1	40.1	30.2	42.1	5.50%	11.00%	16.51%	34.3	37.9		
Ba, ppm	623	19	585	661	566	680	3.05%	6.10%	9.14%	592	655		
Be, ppm	1.96	0.109	1.75	2.18	1.64	2.29	5.57%	11.14%	16.71%	1.87	2.06		
Bi, ppm	4.25	0.302	3.65	4.85	3.34	5.15	7.10%	14.20%	21.29%	4.04	4.46		
Ca, wt.%	3.11	0.090	2.93	3.29	2.84	3.38	2.88%	5.76%	8.64%	2.95	3.27		
Cd, ppm	0.14	0.02	0.11	0.17	0.09	0.18	10.97%	21.94%	32.91%	0.13	0.14		
Ce, ppm	56	4.1	48	64	43	68	7.35%	14.70%	22.05%	53	58		
Co, wt.%	1.16	0.046	1.07	1.25	1.02	1.30	3.93%	7.86%	11.80%	1.10	1.22		
Cr, ppm	43.9	8.4	27.1	60.7	18.7	69.1	19.11%	38.22%	57.34%	41.7	46.1		

SI unit equivalents: ppm, parts per million  $\equiv$  mg/kg  $\equiv$  µg/g  $\equiv$  0.0001 wt.%  $\equiv$  1000 ppb, parts per billion.

\*Four acid digestion quantitatively dissolves nearly all minerals in the majority of geological samples however, some refractory minerals may only be partially digested.

Note: intervals may appear asymmetric due to rounding; the number of decimal places quoted does not imply accuracy of the certified value to this level but are given to minimise rounding errors when calculating 2SD and 3SD windows.



	Certified		Absolute	Standard	Deviation	S	Relative	Standard D	eviations	5% window	
Constituent	Value	1SD	2SD Low	2SD High	3SD Low	3SD High	1RSD	2RSD	3RSD	Low	High
*4-Acid Diges	tion continu	ied									
Cs, ppm	1.61	0.072	1.47	1.76	1.39	1.83	4.50%	8.99%	13.49%	1.53	1.69
Cu, wt.%	2.29	0.044	2.20	2.38	2.16	2.42	1.91%	3.81%	5.72%	2.18	2.41
Dy, ppm	3.25	0.245	2.76	3.74	2.52	3.99	7.52%	15.04%	22.57%	3.09	3.41
Er, ppm	1.84	0.158	1.52	2.15	1.36	2.31	8.61%	17.21%	25.82%	1.74	1.93
Eu, ppm	0.70	0.035	0.63	0.77	0.60	0.81	4.96%	9.92%	14.88%	0.67	0.74
Fe, wt.%	1.10	0.037	1.03	1.18	0.99	1.21	3.39%	6.79%	10.18%	1.05	1.16
Ga, ppm	11.5	0.58	10.4	12.7	9.8	13.3	4.99%	9.98%	14.97%	11.0	12.1
Gd, ppm	3.86	0.136	3.59	4.13	3.45	4.27	3.53%	7.07%	10.60%	3.67	4.05
Ge, ppm	0.085	0.022	0.042	0.128	0.020	0.150	25.34%	50.69%	76.03%	0.081	0.089
Hf, ppm	2.59	0.245	2.10	3.08	1.85	3.32	9.47%	18.94%	28.41%	2.46	2.72
Ho, ppm	0.64	0.07	0.50	0.77	0.43	0.84	10.67%	21.33%	32.00%	0.61	0.67
In, ppm	0.14	0.009	0.12	0.16	0.11	0.17	6.35%	12.71%	19.06%	0.13	0.15
K, wt.%	1.31	0.046	1.22	1.40	1.17	1.45	3.51%	7.03%	10.54%	1.24	1.37
La, ppm	28.5	3.0	22.4	34.5	19.4	37.5	10.59%	21.19%	31.78%	27.1	29.9
Li, ppm	83	3.9	75	91	71	94	4.68%	9.35%	14.03%	79	87
Lu, ppm	0.26	0.025	0.21	0.31	0.19	0.34	9.63%	19.26%	28.89%	0.25	0.27
Mg, wt.%	4.07	0.100	3.87	4.27	3.77	4.37	2.46%	4.91%	7.37%	3.87	4.28
Mn, wt.%	0.074	0.003	0.067	0.081	0.064	0.084	4.53%	9.07%	13.60%	0.070	0.078
Mo, ppm	3.14	0.252	2.63	3.64	2.38	3.89	8.05%	16.10%	24.15%	2.98	3.29
Na, wt.%	0.044	0.006	0.033	0.056	0.027	0.062	12.83%	25.66%	38.48%	0.042	0.047
Nb, ppm	8.20	1.63	4.95	11.45	3.32	13.08	19.83%	39.67%	59.50%	7.79	8.61
Nd, ppm	23.5	2.11	19.3	27.8	17.2	29.9	8.96%	17.93%	26.89%	22.4	24.7
Ni, ppm	29.5	1.38	26.8	32.3	25.4	33.7	4.66%	9.32%	13.98%	28.1	31.0
P, wt.%	0.055	0.003	0.049	0.061	0.046	0.064	5.33%	10.66%	15.99%	0.052	0.058
Pb, ppm	12.9	0.93	11.0	14.8	10.1	15.7	7.23%	14.46%	21.68%	12.3	13.6
Pr, ppm	6.27	0.456	5.36	7.19	4.91	7.64	7.27%	14.55%	21.82%	5.96	6.59
Rb, ppm	58	2.6	53	64	51	66	4.44%	8.88%	13.32%	56	61
Re, ppm	0.030	0.002	0.027	0.033	0.025	0.035	5.66%	11.32%	16.98%	0.028	0.031
S, wt.%	1.12	0.036	1.04	1.19	1.01	1.22	3.18%	6.37%	9.55%	1.06	1.17
Sb, ppm	1.47	0.088	1.30	1.65	1.21	1.73	5.95%	11.91%	17.86%	1.40	1.55
Sc, ppm	8.72	0.272	8.18	9.27	7.91	9.54	3.12%	6.23%	9.35%	8.29	9.16
Se, ppm	6.97	1.20	4.57	9.37	3.37	10.57	17.24%	34.47%	51.71%	6.62	7.32
Sm, ppm	4.22	0.309	3.61	4.84	3.30	5.15	7.30%	14.61%	21.91%	4.01	4.44
Sn, ppm	1.65	0.111	1.43	1.87	1.31	1.98	6.76%	13.52%	20.29%	1.57	1.73
Sr, ppm	54	2.1	50	58	48	60	3.89%	7.78%	11.67%	51	57
Ta, ppm	0.60	0.15	0.31	0.90	0.16	1.05	24.67%	49.35%	74.02%	0.57	0.63
Tb, ppm	0.57	0.033	0.50	0.63	0.47	0.67	5.73%	11.47%	17.20%	0.54	0.60
Th, ppm	8.02	0.409	7.20	8.84	6.79	9.24	5.11%	10.21%	15.32%	7.62	8.42
TI, ppm	0.34	0.029	0.28	0.40	0.25	0.43	8.57%	17.14%	25.71%	0.32	0.36
Tm, ppm	0.27	0.027	0.22	0.32	0.19	0.35	9.98%	19.95%	29.93%	0.26	0.28
U, ppm	14.5	1.05	12.4	16.6	11.3	17.6	7.23%	14.46%	21.70%	13.8	15.2
V, ppm	104	5	94	114	89	119	4.75%	9.51%	14.26%	99	109

SI unit equivalents: ppm, parts per million  $\equiv$  mg/kg  $\equiv$  µg/g  $\equiv$  0.0001 wt.%  $\equiv$  1000 ppb, parts per billion.

\*Four acid digestion quantitatively dissolves nearly all minerals in the majority of geological samples however, some refractory minerals may only be partially digested.

Note: intervals may appear asymmetric due to rounding; the number of decimal places quoted does not imply accuracy of the certified value to this level but are given to minimise rounding errors when calculating 2SD and 3SD windows.



<table-container>Relative Subsection Subsectin Subsection Subsection Subsect</table-container>													
Consume         Value         Iso         SD         Low         High           4.4cid Digestor         1.56         0.20         1.71         1.96         0.57         2.16         12.72%         25.45%         38.17%         1.48         1.48         3.88         7.15%         1.48         1.48         3.88         7.15%         1.48         1.48         3.88         7.15%         1.48         1.48         3.88%         7.15%         1.66         3.3         3.79           7, ppm         36.1         2.01         3.21         4.02         3.01         4.22         5.55%         1.11%         1.66         3.3         3.79           7, ppm         32         4.6         8.3         1.01         1.02         1.8         3.83         1.81%         1.78%         2.62%         3.14%         1.78%         2.67%         3.23%         3.19         3.23%         3.19         3.23%         3.19         3.23%         3.19         3.23%         3.19         3.23%         3.19         3.23%         3.19         3.	0	Certified		Absolute	Standard	Deviation	S	Relative	Standard D	eviations	5% w	indow	
W. ppm         1.56         0.20         1.17         1.96         0.97         2.16         12.72%         25.45%         38.17%         1.49         1.84           Y. ppm         16.6         0.59         15.4         17.8         14.8         18.4         3.56%         7.15%         10.75%         15.8         17.4           Yo. ppm         36.1         2.01         32.1         40.2         30.1         42.2         5.55%         11.11%         16.66%         34.3         37.9           Zr. ppm         92         4.6         83         101         79         106         4.94%         9.86%         14.22%         8.89%           Aquerseib         0.142         1.16         1.73         1.02         1.87         9.81%         19.62%         2.9.4%         1.38         1.52           As, ppm         33.6         2.61         2.84         38.8         2.66         12.74%         25.46%         3.21%         14.2         157           Ba, ppm         1.07         0.061         0.95         1.20         0.89         1.26         567%         11.34%         17.01%         1.02         1.13           Ba, ppm         1.07         0.061	Constituent		1SD					1RSD	2RSD	3RSD	Low	High	
Y,ppm         16.6         0.59         15.4         17.8         14.8         18.4         3.58%         7.15%         10.73%         15.8         17.4           Yb,ppm         1.76         0.158         1.45         2.08         1.29         2.24         8.99%         17.98%         26.97%         1.66%         3.37.9           Zr,ppm         92         4.6         83         101         79         102         5.55%         11.11%         16.66%         3.43         3.7.9           Aurestorie	4-Acid Digest	ion continu	ed										
Yh. ppm         1.76         0.158         1.45         2.08         1.29         2.24         8.99%         17.98%         26.97%         1.67         1.85           Zr, ppm         36.1         2.01         32.1         40.2         30.1         42.2         5.55%         11.11%         16.66%         34.3         37.9           Zr, ppm         92         4.6         83         101         79         106         4.94%         9.88%         14.82%         88         97           Aqua Regia Digestion	W, ppm	1.56	0.20	1.17	1.96	0.97	2.16	12.72%	25.45%	38.17%	1.49	1.64	
Zn. ppm         36.1         2.01         32.1         40.2         30.1         42.2         5.55%         11.11%         16.66%         34.3         37.9           Zr, ppm         92         4.6         83         101         79         106         4.94%         9.86%         14.82%         88         97           Aqua Regia Digestion         0.266         0.024         0.218         0.313         0.195         0.337         8.91%         17.81%         26.72%         0.253         0.279           Al, wt%         1.45         0.142         1.16         1.73         1.02         1.87         9.81%         19.62%         29.44%         1.38         1.52           As, ppm         3.36         2.61         2.84         38.8         2.8         1.147         7.7%         15.54%         23.32%         31.9         3.5.3           Ba, ppm         1.07         0.016         0.95         1.20         0.89         1.26         5.67%         11.34%         17.01%         1.02         1.13           Be, ppm         3.03         0.420         2.79         3.27         2.67         3.39         3.96%         7.91%         11.86%         2.8.8         3.18	Y, ppm	16.6	0.59	15.4	17.8	14.8	18.4	3.58%	7.15%	10.73%	15.8	17.4	
Zr. ppm         92         4.6         83         101         79         106         4.94%         9.88%         14.82%         88         97           Aqua Regia Digeston	Yb, ppm	1.76	0.158	1.45	2.08	1.29	2.24	8.99%	17.98%	26.97%	1.67	1.85	
Aqua Regia Digestion         0	Zn, ppm	36.1	2.01	32.1	40.2	30.1	42.2	5.55%	11.11%	16.66%	34.3	37.9	
Ag, ppm         0.286         0.024         0.218         0.313         0.195         0.337         8.91%         17.81%         26.72%         0.253         0.279           Al, wt,%         1.45         0.142         1.16         1.73         1.02         1.87         9.81%         196.25%         29.44%         1.38         1.52           As, ppm         33.6         2.61         28.4         38.8         25.8         41.4         7.77%         15.54%         23.32%         31.9         35.3           Ba, ppm         1.07         0.061         0.95         1.20         0.89         1.26         5.67%         11.34%         17.01%         1.02         1.13           Bi, ppm         3.83         0.249         3.33         4.33         3.08         4.57         6.49%         12.98%         19.48%         3.64         4.02           Ca, wt,%         3.00         1.01         0.16         0.09         0.18         10.70%         21.40%         23.08         0.14         0.26         0.52         2.06         13.86%         27.73%         41.59%         0.52         2.06         0.52         2.75%         5.24%         7.56%         0.52         0.6         0.62	Zr, ppm	92	4.6	83	101	79	106	4.94%	9.88%	14.82%	88	97	
Ai, wi, %         1.45         0.142         1.16         1.73         1.02         1.87         9.81%         19.62%         29.44%         1.38         1.52           As, ppm         33.6         2.61         28.4         38.8         25.8         41.4         7.77%         15.54%         23.32%         31.9         35.3           Ba, ppm         149         19         111         187         92         206         12.74%         25.48%         38.21%         142         157           Be, ppm         0.061         0.55         12.0         0.89         1.26         5.67%         11.34%         17.01%         1.02         1.13           Bi, ppm         3.83         0.249         3.33         4.33         3.08         4.57         6.49%         12.98%         19.48%         3.64         4.02           Ca, wt%         3.03         0.12         7.0         3.27         2.67         3.39         3.95%         7.91%         11.86%         2.02         2.26         Co, wt%         1.01         0.09         0.15         0.52         0.06         0.62         27.73%         41.59%         0.15         0.52         0.06         0.62         27.54%         5.63% </td <td>Aqua Regia D</td> <td>igestion</td> <td></td>	Aqua Regia D	igestion											
As, ppm         33.6         2.61         28.4         38.8         25.8         41.4         7.77%         15.54%         23.32%         31.9         35.3           Ba, ppm         149         19         111         187         92         206         12.74%         25.48%         38.21%         142         157           Be, ppm         1.07         0.061         0.95         1.20         0.89         1.26         5.67%         11.34%         17.01%         1.02         1.13           Bi, ppm         0.13         0.10         0.11         0.16         0.09         0.18         10.70%         21.40%         32.10%         0.13         0.14           Ce, ptm         21.6         3.0         15.6         27.5         12.6         30.5         13.86%         27.3%         41.59%         20.5         22.6         0.05         1.06         0.62         27.5%         19.50%         29.25%         0.96         1.06           Cr, ppm         22.66         0.059         2.14         2.38         2.08         2.44         2.62%         5.24%         7.86%         2.15         2.37           Dy, ppm         1.56         0.093         1.37         1.75	Ag, ppm	0.266	0.024	0.218	0.313	0.195	0.337	8.91%	17.81%	26.72%	0.253	0.279	
Ba, ppm         149         19         111         187         92         206         12.74%         25.48%         38.21%         142         157           Be, ppm         1.07         0.061         0.95         1.20         0.89         1.26         5.67%         11.34%         17.01%         1.02         1.13           Bi, ppm         3.83         0.249         3.33         4.33         3.08         4.57         6.49%         12.88%         19.48%         3.64         4.02           Ca, wt,%         3.03         0.120         2.79         3.27         2.67         3.39         3.95%         7.91%         11.86%         2.88         3.18           Cd, ppm         0.11         0.01         0.11         0.16         0.07%         21.40%         32.10%         0.13         0.14           Ce, ppm         2.66         1.13         18.3         22.8         17.2         2.9         5.49%         10.99%         16.48%         19.5         2.16           Co, wt,%         1.01         0.099         1.37         1.75         1.28         1.84         5.99%         11.98%         17.97%         1.48         1.64           Co, wt,%         0.69	Al, wt.%	1.45	0.142	1.16	1.73	1.02	1.87	9.81%	19.62%	29.44%	1.38	1.52	
Be, ppm         1.07         0.061         0.95         1.20         0.89         1.26         5.67%         11.34%         17.01%         1.02         1.13           Bi, ppm         3.83         0.249         3.33         4.33         3.08         4.57         6.49%         12.98%         19.48%         3.64         4.02           Ca, wt%         3.03         0.120         2.79         3.27         2.67         3.39         3.95%         7.91%         11.68%         2.88         3.18           Cd, ppm         0.13         0.01         0.11         0.16         0.09         0.18         10.70%         21.40%         32.10%         0.13         0.14           Ce, ppm         21.6         3.0         15.6         27.5         12.6         30.65         12.75%         19.50%         29.25%         0.96         1.06           Cr, ppm         20.6         1.13         18.3         22.8         17.2         23.9         5.49%         10.99%         16.48%         19.5         21.6           Cs, ppm         0.34         0.09         0.15         0.52         0.06         0.62         27.54%         5.04%         7.15%         1.64         1.64         1.	As, ppm	33.6	2.61	28.4	38.8	25.8	41.4	7.77%	15.54%	23.32%	31.9	35.3	
Bi, ppm         3.83         0.249         3.33         4.33         3.08         4.57         6.49%         12.98%         19.48%         3.64         4.02           Ca, wt.%         3.03         0.120         2.79         3.27         2.67         3.39         3.95%         7.91%         11.86%         2.88         3.18           Cd, ppm         0.13         0.01         0.11         0.16         0.09         0.18         10.70%         21.40%         32.10%         0.13         0.14           Ce, ppm         21.6         3.0         15.6         27.5         12.6         30.5         13.86%         27.73%         41.59%         20.5         22.6           Co, wt.%         1.01         0.099         0.82         1.21         0.72         1.31         9.75%         41.59%         0.95%         21.6         2.6           Co, wt.%         2.26         0.059         0.15         0.52         0.06         0.62         27.54%         55.08%         82.62%         0.32         0.35           Cu, wt.%         2.26         0.059         1.13         1.75         1.28         1.84         5.99%         11.98%         17.97%         1.48         1.64	Ba, ppm	149	19	111	187	92	206	12.74%	25.48%	38.21%	142	157	
Ca, wt.%         3.03         0.120         2.79         3.27         2.67         3.39         3.95%         7.91%         11.86%         2.88         3.18           Cd, ppm         0.13         0.01         0.11         0.16         0.09         0.18         10.70%         21.40%         32.10%         0.13         0.14           Ce, ppm         21.6         3.0         15.6         27.5         12.6         30.5         13.86%         27.73%         41.59%         20.5         22.6           Co, wt.%         1.01         0.099         0.82         1.21         0.72         1.31         9.75%         19.50%         29.25%         0.96         1.06           Cr, ppm         0.34         0.09         0.15         0.52         0.66         0.62         27.54%         55.08%         62.62%         0.32         0.33           Cu, wt.%         2.26         0.059         2.14         2.38         2.08         2.44         2.62%         5.24%         7.86%         7.62%         0.66         0.73           ppm         0.69         0.018         0.66         0.73         0.64         0.75         2.54%         5.24%         7.62%         0.66         0.73	Be, ppm	1.07	0.061	0.95	1.20	0.89	1.26	5.67%	11.34%	17.01%	1.02	1.13	
Cd, ppm         0.13         0.01         0.11         0.16         0.09         0.18         10.70%         21.40%         32.10%         0.13         0.14           Ce, ppm         21.6         3.0         15.6         27.5         12.6         30.5         13.86%         27.73%         41.59%         20.5         22.6           Co, wt%         1.01         0.099         0.82         1.21         0.72         1.31         9.75%         19.50%         29.25%         0.96         1.06           Cr, ppm         20.6         1.13         18.3         22.8         17.2         23.9         5.49%         10.99%         16.48%         19.5         21.6           Cs, ppm         0.34         0.09         0.15         0.52         0.06         0.62         27.54%         5.08%         7.62%         0.66         0.32         0.37           Dy, ppm         1.56         0.033         1.75         1.28         1.84         5.99%         11.98%         17.97%         1.48         1.64           Er, ppm         0.69         0.018         0.66         0.73         0.64         0.75         2.54%         5.08%         7.62%         0.66         0.73 <t< td=""><td>Bi, ppm</td><td>3.83</td><td>0.249</td><td>3.33</td><td>4.33</td><td>3.08</td><td>4.57</td><td>6.49%</td><td>12.98%</td><td>19.48%</td><td>3.64</td><td>4.02</td></t<>	Bi, ppm	3.83	0.249	3.33	4.33	3.08	4.57	6.49%	12.98%	19.48%	3.64	4.02	
Ce, ppm         21.6         3.0         15.6         27.5         12.6         30.5         13.86%         27.73%         41.59%         20.5         22.6           Co, wt.%         1.01         0.099         0.82         1.21         0.72         1.31         9.75%         19.50%         29.25%         0.96         1.06           Cr, ppm         20.6         1.13         18.3         22.8         17.2         23.9         5.49%         10.99%         16.48%         19.5         21.6           Cs, ppm         0.34         0.09         0.15         0.52         0.06         0.62         27.54%         55.08%         82.62%         0.32         0.35           Cu, wt%         2.26         0.059         2.14         2.38         2.08         2.44         2.62%         5.24%         7.66%         2.15         2.37           Dy, ppm         1.56         0.093         1.37         1.75         1.28         1.84         5.99%         11.98%         17.97%         1.48         1.64           Eu, ppm         0.40         0.025         0.35         0.45         0.32         0.47         6.32%         12.63%         18.95%         0.38         0.42	Ca, wt.%	3.03	0.120	2.79	3.27	2.67	3.39	3.95%	7.91%	11.86%	2.88	3.18	
Co, wt.%         1.01         0.099         0.82         1.21         0.72         1.31         9.75%         19.50%         29.25%         0.96         1.06           Cr, ppm         20.6         1.13         18.3         22.8         17.2         23.9         5.49%         10.99%         16.48%         19.5         21.6           Cs, ppm         0.34         0.09         0.15         0.52         0.06         0.62         27.54%         55.08%         82.62%         0.32         0.35           Cu, wt.%         2.26         0.059         2.14         2.38         2.08         2.44         2.62%         5.24%         7.86%         2.15         2.37           Dy, ppm         1.56         0.093         1.37         1.75         1.28         1.84         5.99%         11.98%         17.97%         1.48         1.64           Er, ppm         0.69         0.018         0.66         0.73         0.64         0.75         2.54%         5.08%         7.62%         0.66         0.73           Ee, wt.%         0.983         0.040         0.902         1.061         4.11%         8.22%         12.32%         0.434         0.32         0.32         1.31         <	Cd, ppm	0.13	0.01	0.11	0.16	0.09	0.18	10.70%	21.40%	32.10%	0.13	0.14	
Cr. ppm         20.6         1.13         18.3         22.8         17.2         23.9         5.49%         10.99%         16.48%         19.5         21.6           Cs, ppm         0.34         0.09         0.15         0.52         0.06         0.62         27.54%         55.08%         82.62%         0.32         0.35           Cu, wt.%         2.26         0.059         2.14         2.38         2.08         2.44         2.62%         5.24%         7.86%         2.15         2.37           Dy, ppm         1.56         0.093         1.37         1.75         1.28         1.84         5.99%         11.98%         17.97%         1.48         1.64           Er, ppm         0.69         0.018         0.66         0.73         0.64         0.75         2.54%         5.08%         7.62%         0.66         0.73           Eu, ppm         0.40         0.025         0.35         0.45         0.32         0.47         6.32%         12.63%         18.95%         0.38         0.42           Ga, ppm         4.15         0.44         3.31         4.99         2.89         5.41         10.14%         20.27%         30.41%         3.94         4.35	Ce, ppm	21.6	3.0	15.6	27.5	12.6	30.5	13.86%	27.73%	41.59%	20.5	22.6	
Cs, ppm         0.34         0.09         0.15         0.52         0.06         0.62         27.54%         55.08%         82.62%         0.32         0.35           Cu, wt.%         2.26         0.059         2.14         2.38         2.08         2.44         2.62%         5.24%         7.86%         2.15         2.37           Dy, ppm         1.56         0.093         1.37         1.75         1.28         1.84         5.99%         11.98%         17.97%         1.48         1.64           Er, ppm         0.69         0.018         0.66         0.73         0.64         0.75         2.54%         5.08%         7.62%         0.66         0.73           Eu, ppm         0.40         0.025         0.35         0.45         0.32         0.47         6.32%         12.63%         18.95%         0.38         0.42           Ga, ppm         4.15         0.42         3.31         4.99         2.89         5.41         10.14%         20.27%         30.41%         3.94         4.35           Gd, ppm         2.22         0.24         1.75         2.70         1.51         2.393         10.62%         21.25%         31.87%         2.11         2.333	Co, wt.%	1.01	0.099	0.82	1.21	0.72	1.31	9.75%	19.50%	29.25%	0.96	1.06	
Cu, wt.%         2.26         0.059         2.14         2.38         2.08         2.44         2.62%         5.24%         7.86%         2.15         2.37           Dy, ppm         1.56         0.093         1.37         1.75         1.28         1.84         5.99%         11.98%         17.97%         1.48         1.64           Er, ppm         0.69         0.018         0.66         0.73         0.64         0.75         2.54%         5.08%         7.62%         0.66         0.73           Eu, ppm         0.40         0.025         0.35         0.45         0.32         0.47         6.32%         12.63%         18.95%         0.38         0.42           Fe, wt.%         0.983         0.040         0.902         1.064         0.862         1.104         4.11%         8.22%         12.32%         0.934         1.032           Ga, ppm         4.15         0.42         3.31         4.99         2.89         5.41         10.14%         20.27%         30.41%         3.94         4.35           Gd, ppm         0.38         0.05         0.27         0.49         0.22         0.55         14.24%         28.47%         42.71%         0.36         0.40 </td <td>Cr, ppm</td> <td>20.6</td> <td>1.13</td> <td>18.3</td> <td>22.8</td> <td>17.2</td> <td>23.9</td> <td>5.49%</td> <td>10.99%</td> <td>16.48%</td> <td>19.5</td> <td>21.6</td>	Cr, ppm	20.6	1.13	18.3	22.8	17.2	23.9	5.49%	10.99%	16.48%	19.5	21.6	
Dy, ppm1.560.0931.371.751.281.845.99%11.98%17.97%1.481.64Er, ppm0.690.0180.660.730.640.752.54%5.08%7.62%0.660.73Eu, ppm0.400.0250.350.450.320.476.32%12.63%18.95%0.380.42Fe, wt.%0.9830.0400.9021.0640.8621.1044.11%8.22%12.32%0.9341.032Ga, ppm4.150.423.314.992.895.4110.14%20.27%30.41%3.944.35Gd, ppm2.220.241.752.701.512.9310.62%21.25%31.87%2.112.33Hf, ppm0.380.050.270.490.220.5514.24%28.47%42.71%0.360.40Hg, ppm0.300.0070.0160.0440.0080.05123.99%47.98%71.96%0.0280.031Ho, ppm0.280.0190.240.320.230.30111.22%22.45%33.67%0.2140.237In, ppm0.110.0060.090.120.090.125.26%10.52%15.78%0.100.11K, wt.%0.2250.0250.1750.2760.1500.30111.22%22.45%33.67%0.2140.237Li, ppm6475077438410.54%	Cs, ppm	0.34	0.09	0.15	0.52	0.06	0.62	27.54%	55.08%	82.62%	0.32	0.35	
Er, ppm0.690.0180.660.730.640.752.54%5.08%7.62%0.660.73Eu, ppm0.400.0250.350.450.320.476.32%12.63%18.95%0.380.42Fe, wt.%0.9830.0400.9021.0640.8621.1044.11%8.22%12.32%0.9341.032Ga, ppm4.150.423.314.992.895.4110.14%20.27%30.41%3.944.35Gd, ppm2.220.241.752.701.512.9310.62%21.25%31.87%2.112.33Hf, ppm0.380.050.270.490.220.5514.24%28.47%42.71%0.360.40Hg, ppm0.300.0070.0160.0440.0080.05123.99%47.98%71.96%0.0280.031Ho, ppm0.280.0190.240.320.230.30111.22%22.45%33.67%0.2140.237In, ppm0.110.0060.090.120.090.125.26%10.52%15.78%0.100.11K, wt.%0.2250.0250.1750.2760.1500.30111.22%22.45%33.67%0.2140.237Li, ppm6475077438410.54%21.08%31.62%6067Lu, ppm0.0890.0120.0650.1140.0520.12713.87% <td>Cu, wt.%</td> <td>2.26</td> <td>0.059</td> <td>2.14</td> <td>2.38</td> <td>2.08</td> <td>2.44</td> <td>2.62%</td> <td>5.24%</td> <td>7.86%</td> <td>2.15</td> <td>2.37</td>	Cu, wt.%	2.26	0.059	2.14	2.38	2.08	2.44	2.62%	5.24%	7.86%	2.15	2.37	
Eu, ppm0.400.0250.350.450.320.476.32%12.63%18.95%0.380.42Fe, wt.%0.9830.0400.9021.0640.8621.1044.11%8.22%12.32%0.9341.032Ga, ppm4.150.423.314.992.895.4110.14%20.27%30.41%3.944.35Gd, ppm2.220.241.752.701.512.9310.62%21.25%31.87%2.112.33Hf, ppm0.380.050.270.490.220.5514.24%28.47%42.71%0.360.40Hg, ppm0.300.0070.0160.0440.0080.05123.99%47.98%71.96%0.0280.031Ho, ppm0.280.0190.240.320.230.346.70%13.41%20.11%0.270.30In, ppm0.110.0060.090.120.090.125.26%10.52%15.78%0.100.11K, wt.%0.2250.0250.1750.2760.1500.30111.22%22.45%33.67%0.2140.237Li, ppm6475077438410.54%21.08%31.62%6067Lu, ppm0.0890.0120.0650.1140.0520.12713.87%27.73%41.60%0.0850.094Mg, wt.%3.790.1303.534.053.404.183.43% </td <td>Dy, ppm</td> <td>1.56</td> <td>0.093</td> <td>1.37</td> <td>1.75</td> <td>1.28</td> <td>1.84</td> <td>5.99%</td> <td>11.98%</td> <td>17.97%</td> <td>1.48</td> <td>1.64</td>	Dy, ppm	1.56	0.093	1.37	1.75	1.28	1.84	5.99%	11.98%	17.97%	1.48	1.64	
Fe, wt.%0.9830.0400.9021.0640.8621.1044.11%8.22%12.32%0.9341.032Ga, ppm4.150.423.314.992.895.4110.14%20.27%30.41%3.944.35Gd, ppm2.220.241.752.701.512.9310.62%21.25%31.87%2.112.33Hf, ppm0.380.050.270.490.220.5514.24%28.47%42.71%0.360.40Hg, ppm0.0300.0070.0160.0440.0080.05123.99%47.98%71.96%0.0280.031Ho, ppm0.280.0190.240.320.230.346.70%13.41%20.11%0.270.30In, ppm0.110.0060.090.120.090.125.26%10.52%15.78%0.100.11K, wt.%0.2250.0250.1750.2760.1500.30111.22%22.45%33.67%0.2140.237La, ppm8.501.774.9512.043.1813.8120.87%41.73%62.60%8.078.92Li, ppm6475077438410.54%21.08%31.62%6067Lu, ppm0.0890.0120.0650.1140.0520.12713.87%27.73%41.60%0.0850.094Mg, wt.%3.790.1303.534.053.404.183.43	Er, ppm	0.69	0.018	0.66	0.73	0.64	0.75	2.54%	5.08%	7.62%	0.66	0.73	
Ga, ppm4.150.423.314.992.895.4110.14%20.27%30.41%3.944.35Gd, ppm2.220.241.752.701.512.9310.62%21.25%31.87%2.112.33Hf, ppm0.380.050.270.490.220.5514.24%28.47%42.71%0.360.40Hg, ppm0.0300.0070.0160.0440.0080.05123.99%47.98%71.96%0.0280.031Ho, ppm0.280.0190.240.320.230.346.70%13.41%20.11%0.270.30In, ppm0.110.0060.090.120.090.125.26%10.52%15.78%0.100.11K, wt.%0.2250.0250.1750.2760.1500.30111.22%22.45%33.67%0.2140.237La, ppm8.501.774.9512.043.1813.8120.87%41.73%62.60%8.078.92Li, ppm6475077438410.54%21.08%31.62%6067Lu, ppm0.0890.0120.0650.1140.0520.12713.87%27.73%41.60%0.0850.094Mg, wt.%3.790.1303.534.053.404.183.43%6.85%10.28%3.603.98Mn, wt.%0.0730.0330.0660.0790.630.0834.50% </td <td>Eu, ppm</td> <td>0.40</td> <td>0.025</td> <td>0.35</td> <td>0.45</td> <td>0.32</td> <td>0.47</td> <td>6.32%</td> <td>12.63%</td> <td>18.95%</td> <td>0.38</td> <td>0.42</td>	Eu, ppm	0.40	0.025	0.35	0.45	0.32	0.47	6.32%	12.63%	18.95%	0.38	0.42	
Gd, ppm2.220.241.752.701.512.9310.62%21.25%31.87%2.112.33Hf, ppm0.380.050.270.490.220.5514.24%28.47%42.71%0.360.40Hg, ppm0.0300.0070.0160.0440.0080.05123.99%47.98%71.96%0.0280.031Ho, ppm0.280.0190.240.320.230.346.70%13.41%20.11%0.270.30In, ppm0.110.0060.090.120.090.125.26%10.52%15.78%0.100.11K, wt.%0.2250.0250.1750.2760.1500.30111.22%22.45%33.67%0.2140.237La, ppm8.501.774.9512.043.1813.8120.87%41.73%62.60%8.078.92Li, ppm6475077438410.54%21.08%31.62%6067Lu, ppm0.0890.0120.0650.1140.0520.12713.87%27.73%41.60%0.0850.094Mg, wt.%3.790.1303.534.053.404.183.43%6.85%10.28%3.603.98Mn, wt.%0.0730.0030.0660.0790.0630.0834.50%9.01%13.51%0.0690.077Mo, ppm2.840.2212.403.282.183.507.79%	Fe, wt.%	0.983	0.040	0.902	1.064	0.862	1.104	4.11%	8.22%	12.32%	0.934	1.032	
Hf, ppm0.380.050.270.490.220.5514.24%28.47%42.71%0.360.40Hg, ppm0.0300.0070.0160.0440.0080.05123.99%47.98%71.96%0.0280.031Ho, ppm0.280.0190.240.320.230.346.70%13.41%20.11%0.270.30In, ppm0.110.0060.090.120.090.125.26%10.52%15.78%0.100.11K, wt.%0.2250.0250.1750.2760.1500.30111.22%22.45%33.67%0.2140.237La, ppm8.501.774.9512.043.1813.8120.87%41.73%62.60%8.078.92Li, ppm6475077438410.54%21.08%31.62%6067Lu, ppm0.0890.0120.0650.1140.0520.12713.87%27.73%41.60%0.0850.094Mg, wt.%3.790.1303.534.053.404.183.43%6.85%10.28%3.603.98Mn, wt.%0.0730.0030.0660.0790.0630.0834.50%9.01%13.51%0.0690.077Mo, ppm2.840.2212.403.282.183.507.79%15.58%23.36%2.702.98Nd, ppm9.410.967.4811.336.5212.3010.2	Ga, ppm	4.15	0.42	3.31	4.99	2.89	5.41	10.14%	20.27%	30.41%	3.94	4.35	
Hg, ppm0.0300.0070.0160.0440.0080.05123.99%47.98%71.96%0.0280.031Ho, ppm0.280.0190.240.320.230.346.70%13.41%20.11%0.270.30In, ppm0.110.0060.090.120.090.125.26%10.52%15.78%0.100.11K, wt.%0.2250.0250.1750.2760.1500.30111.22%22.45%33.67%0.2140.237La, ppm8.501.774.9512.043.1813.8120.87%41.73%62.60%8.078.92Li, ppm6475077438410.54%21.08%31.62%6067Lu, ppm0.0890.0120.0650.1140.0520.12713.87%27.73%41.60%0.0850.094Mg, wt.%3.790.1303.534.053.404.183.43%6.85%10.28%3.603.98Mn, wt.%0.0730.0030.0660.0790.0630.0834.50%9.01%13.51%0.0690.077Mo, ppm2.840.2212.403.282.183.507.79%15.58%23.36%2.702.98Nd, ppm9.410.967.4811.336.5212.3010.24%20.49%30.73%8.949.88Ni, ppm26.12.3421.530.819.133.28.94	Gd, ppm	2.22	0.24	1.75	2.70	1.51	2.93	10.62%	21.25%	31.87%	2.11	2.33	
Ho, ppm0.280.0190.240.320.230.346.70%13.41%20.11%0.270.30In, ppm0.110.0060.090.120.090.125.26%10.52%15.78%0.100.11K, wt.%0.2250.0250.1750.2760.1500.30111.22%22.45%33.67%0.2140.237La, ppm8.501.774.9512.043.1813.8120.87%41.73%62.60%8.078.92Li, ppm6475077438410.54%21.08%31.62%6067Lu, ppm0.0890.0120.0650.1140.0520.12713.87%27.73%41.60%0.0850.094Mg, wt.%3.790.1303.534.053.404.183.43%6.85%10.28%3.603.98Mn, wt.%0.0730.0030.0660.0790.0630.0834.50%9.01%13.51%0.0690.077Mo, ppm2.840.2212.403.282.183.507.79%15.58%23.36%2.702.98Nd, ppm9.410.967.4811.336.5212.3010.24%20.49%30.73%8.949.88Ni, ppm26.12.3421.530.819.133.28.94%17.88%26.82%24.827.4P, wt.%0.0500.0020.0460.0540.0440.0564.16% </td <td>Hf, ppm</td> <td>0.38</td> <td>0.05</td> <td>0.27</td> <td>0.49</td> <td>0.22</td> <td>0.55</td> <td>14.24%</td> <td>28.47%</td> <td>42.71%</td> <td>0.36</td> <td>0.40</td>	Hf, ppm	0.38	0.05	0.27	0.49	0.22	0.55	14.24%	28.47%	42.71%	0.36	0.40	
In, ppm0.110.0060.090.120.090.125.26%10.52%15.78%0.100.11K, wt.%0.2250.0250.1750.2760.1500.30111.22%22.45%33.67%0.2140.237La, ppm8.501.774.9512.043.1813.8120.87%41.73%62.60%8.078.92Li, ppm6475077438410.54%21.08%31.62%6067Lu, ppm0.0890.0120.0650.1140.0520.12713.87%27.73%41.60%0.0850.094Mg, wt.%3.790.1303.534.053.404.183.43%6.85%10.28%3.603.98Mn, wt.%0.0730.0030.0660.0790.0630.0834.50%9.01%13.51%0.0690.077Mo, ppm2.840.2212.403.282.183.507.79%15.58%23.36%2.702.98Nd, ppm9.410.967.4811.336.5212.3010.24%20.49%30.73%8.949.88Ni, ppm26.12.3421.530.819.133.28.94%17.88%26.82%24.827.4P, wt.%0.0500.0020.0460.0540.0440.0564.16%8.33%12.49%0.0470.052Pb, ppm9.970.8268.3211.627.4912.458.29	Hg, ppm	0.030	0.007	0.016	0.044	0.008	0.051	23.99%	47.98%	71.96%	0.028	0.031	
K, wt.%0.2250.0250.1750.2760.1500.30111.22%22.45%33.67%0.2140.237La, ppm8.501.774.9512.043.1813.8120.87%41.73%62.60%8.078.92Li, ppm6475077438410.54%21.08%31.62%6067Lu, ppm0.0890.0120.0650.1140.0520.12713.87%27.73%41.60%0.0850.094Mg, wt.%3.790.1303.534.053.404.183.43%6.85%10.28%3.603.98Mn, wt.%0.0730.0030.0660.0790.0630.0834.50%9.01%13.51%0.0690.077Mo, ppm2.840.2212.403.282.183.507.79%15.58%23.36%2.702.98Nd, ppm9.410.967.4811.336.5212.3010.24%20.49%30.73%8.949.88Ni, ppm26.12.3421.530.819.133.28.94%17.88%26.82%24.827.4P, wt.%0.0500.0020.0460.0540.0440.0564.16%8.33%12.49%0.0470.052Pb, ppm9.970.8268.3211.627.4912.458.29%16.57%24.86%9.4710.47Pr, ppm2.000.441.122.890.683.3322.0	Ho, ppm	0.28	0.019	0.24	0.32	0.23	0.34	6.70%	13.41%	20.11%	0.27	0.30	
La, ppm8.501.774.9512.043.1813.8120.87%41.73%62.60%8.078.92Li, ppm6475077438410.54%21.08%31.62%6067Lu, ppm0.0890.0120.0650.1140.0520.12713.87%27.73%41.60%0.0850.094Mg, wt.%3.790.1303.534.053.404.183.43%6.85%10.28%3.603.98Mn, wt.%0.0730.0030.0660.0790.0630.0834.50%9.01%13.51%0.0690.077Mo, ppm2.840.2212.403.282.183.507.79%15.58%23.36%2.702.98Nd, ppm9.410.967.4811.336.5212.3010.24%20.49%30.73%8.949.88Ni, ppm26.12.3421.530.819.133.28.94%17.88%26.82%24.827.4P, wt.%0.0500.0020.0460.0540.0440.0564.16%8.33%12.49%0.0470.052Pb, ppm9.970.8268.3211.627.4912.458.29%16.57%24.86%9.4710.47Pr, ppm2.000.441.122.890.683.3322.05%44.09%66.14%1.902.10	In, ppm	0.11	0.006	0.09	0.12	0.09	0.12	5.26%	10.52%	15.78%	0.10	0.11	
Li, ppm6475077438410.54%21.08%31.62%6067Lu, ppm0.0890.0120.0650.1140.0520.12713.87%27.73%41.60%0.0850.094Mg, wt.%3.790.1303.534.053.404.183.43%6.85%10.28%3.603.98Mn, wt.%0.0730.0030.0660.0790.0630.0834.50%9.01%13.51%0.0690.077Mo, ppm2.840.2212.403.282.183.507.79%15.58%23.36%2.702.98Nd, ppm9.410.967.4811.336.5212.3010.24%20.49%30.73%8.949.88Ni, ppm26.12.3421.530.819.133.28.94%17.88%26.82%24.827.4P, wt.%0.0500.0020.0460.0540.0440.0564.16%8.33%12.49%0.0470.052Pb, ppm9.970.8268.3211.627.4912.458.29%16.57%24.86%9.4710.47Pr, ppm2.000.441.122.890.683.3322.05%44.09%66.14%1.902.10	K, wt.%	0.225	0.025	0.175	0.276	0.150	0.301	11.22%	22.45%	33.67%	0.214	0.237	
Lu, ppm0.0890.0120.0650.1140.0520.12713.87%27.73%41.60%0.0850.094Mg, wt.%3.790.1303.534.053.404.183.43%6.85%10.28%3.603.98Mn, wt.%0.0730.0030.0660.0790.0630.0834.50%9.01%13.51%0.0690.077Mo, ppm2.840.2212.403.282.183.507.79%15.58%23.36%2.702.98Nd, ppm9.410.967.4811.336.5212.3010.24%20.49%30.73%8.949.88Ni, ppm26.12.3421.530.819.133.28.94%17.88%26.82%24.827.4P, wt.%0.0500.0020.0460.0540.0440.0564.16%8.33%12.49%0.0470.052Pb, ppm9.970.8268.3211.627.4912.458.29%16.57%24.86%9.4710.47Pr, ppm2.000.441.122.890.683.3322.05%44.09%66.14%1.902.10	La, ppm	8.50	1.77	4.95	12.04	3.18	13.81	20.87%	41.73%	62.60%	8.07	8.92	
Mg, wt.%3.790.1303.534.053.404.183.43%6.85%10.28%3.603.98Mn, wt.%0.0730.0030.0660.0790.0630.0834.50%9.01%13.51%0.0690.077Mo, ppm2.840.2212.403.282.183.507.79%15.58%23.36%2.702.98Nd, ppm9.410.967.4811.336.5212.3010.24%20.49%30.73%8.949.88Ni, ppm26.12.3421.530.819.133.28.94%17.88%26.82%24.827.4P, wt.%0.0500.0020.0460.0540.0440.0564.16%8.33%12.49%0.0470.052Pb, ppm9.970.8268.3211.627.4912.458.29%16.57%24.86%9.4710.47Pr, ppm2.000.441.122.890.683.3322.05%44.09%66.14%1.902.10	Li, ppm	64	7	50	77	43	84	10.54%	21.08%	31.62%	60	67	
Mn, wt.%0.0730.0030.0660.0790.0630.0834.50%9.01%13.51%0.0690.077Mo, ppm2.840.2212.403.282.183.507.79%15.58%23.36%2.702.98Nd, ppm9.410.967.4811.336.5212.3010.24%20.49%30.73%8.949.88Ni, ppm26.12.3421.530.819.133.28.94%17.88%26.82%24.827.4P, wt.%0.0500.0020.0460.0540.0440.0564.16%8.33%12.49%0.0470.052Pb, ppm9.970.8268.3211.627.4912.458.29%16.57%24.86%9.4710.47Pr, ppm2.000.441.122.890.683.3322.05%44.09%66.14%1.902.10	Lu, ppm	0.089	0.012	0.065	0.114	0.052	0.127	13.87%	27.73%	41.60%	0.085	0.094	
Mo, ppm2.840.2212.403.282.183.507.79%15.58%23.36%2.702.98Nd, ppm9.410.967.4811.336.5212.3010.24%20.49%30.73%8.949.88Ni, ppm26.12.3421.530.819.133.28.94%17.88%26.82%24.827.4P, wt.%0.0500.0020.0460.0540.0440.0564.16%8.33%12.49%0.0470.052Pb, ppm9.970.8268.3211.627.4912.458.29%16.57%24.86%9.4710.47Pr, ppm2.000.441.122.890.683.3322.05%44.09%66.14%1.902.10	Mg, wt.%	3.79	0.130	3.53	4.05	3.40	4.18	3.43%	6.85%	10.28%	3.60	3.98	
Nd, ppm         9.41         0.96         7.48         11.33         6.52         12.30         10.24%         20.49%         30.73%         8.94         9.88           Ni, ppm         26.1         2.34         21.5         30.8         19.1         33.2         8.94%         17.88%         26.82%         24.8         27.4           P, wt.%         0.050         0.002         0.046         0.054         0.044         0.056         4.16%         8.33%         12.49%         0.047         0.052           Pb, ppm         9.97         0.826         8.32         11.62         7.49         12.45         8.29%         16.57%         24.86%         9.47         10.47           Pr, ppm         2.00         0.44         1.12         2.89         0.68         3.33         22.05%         44.09%         66.14%         1.90         2.10	Mn, wt.%	0.073	0.003	0.066	0.079	0.063	0.083	4.50%	9.01%	13.51%	0.069	0.077	
Ni, ppm         26.1         2.34         21.5         30.8         19.1         33.2         8.94%         17.88%         26.82%         24.8         27.4           P, wt.%         0.050         0.002         0.046         0.054         0.044         0.056         4.16%         8.33%         12.49%         0.047         0.052           Pb, ppm         9.97         0.826         8.32         11.62         7.49         12.45         8.29%         16.57%         24.86%         9.47         10.47           Pr, ppm         2.00         0.44         1.12         2.89         0.68         3.33         22.05%         44.09%         66.14%         1.90         2.10	Mo, ppm	2.84	0.221	2.40	3.28	2.18	3.50	7.79%	15.58%	23.36%	2.70	2.98	
P, wt.%         0.050         0.002         0.046         0.054         0.044         0.056         4.16%         8.33%         12.49%         0.047         0.052           Pb, ppm         9.97         0.826         8.32         11.62         7.49         12.45         8.29%         16.57%         24.86%         9.47         10.47           Pr, ppm         2.00         0.44         1.12         2.89         0.68         3.33         22.05%         44.09%         66.14%         1.90         2.10	Nd, ppm	9.41	0.96	7.48	11.33	6.52	12.30	10.24%	20.49%	30.73%	8.94	9.88	
Pb, ppm         9.97         0.826         8.32         11.62         7.49         12.45         8.29%         16.57%         24.86%         9.47         10.47           Pr, ppm         2.00         0.44         1.12         2.89         0.68         3.33         22.05%         44.09%         66.14%         1.90         2.10	Ni, ppm	26.1	2.34	21.5	30.8	19.1	33.2	8.94%	17.88%	26.82%	24.8	27.4	
Pr, ppm         2.00         0.44         1.12         2.89         0.68         3.33         22.05%         44.09%         66.14%         1.90         2.10	P, wt.%	0.050	0.002	0.046	0.054	0.044	0.056	4.16%	8.33%	12.49%	0.047	0.052	
	Pb, ppm	9.97	0.826	8.32	11.62	7.49	12.45	8.29%	16.57%	24.86%	9.47	10.47	
Rb, ppm         8.60         1.34         5.92         11.29         4.58         12.63         15.59%         31.18%         46.77%         8.17         9.04	Pr, ppm	2.00	0.44	1.12	2.89	0.68	3.33	22.05%	44.09%	66.14%	1.90	2.10	
	Rb, ppm	8.60	1.34	5.92	11.29	4.58	12.63	15.59%	31.18%	46.77%	8.17	9.04	

SI unit equivalents: ppm, parts per million  $\equiv$  mg/kg  $\equiv$  µg/g  $\equiv$  0.0001 wt.%  $\equiv$  1000 ppb, parts per billion.

\*<u>Four acid digestion</u> quantitatively dissolves nearly all minerals in the majority of geological samples however, some refractory minerals may only be partially digested.

Note: intervals may appear asymmetric due to rounding; the number of decimal places quoted does not imply accuracy of the certified value to this level but are given to minimise rounding errors when calculating 2SD and 3SD windows.



Constituent	Certified		Absolute	Standard	Deviations	6	Relative	Standard D	eviations	5% w	indow
Constituent	Value	1SD	2SD Low	2SD High	3SD Low	3SD High	1RSD	2RSD	3RSD	Low	High
Aqua Regia D	igestion co	ntinued									
Re, ppm	0.030	0.002	0.025	0.035	0.023	0.037	7.92%	15.85%	23.77%	0.029	0.032
S, wt.%	1.03	0.12	0.78	1.27	0.66	1.40	12.00%	24.00%	36.01%	0.98	1.08
Sb, ppm	0.96	0.10	0.76	1.16	0.66	1.26	10.55%	21.09%	31.64%	0.91	1.01
Sc, ppm	4.54	0.332	3.88	5.21	3.55	5.54	7.32%	14.63%	21.95%	4.32	4.77
Se, ppm	6.78	1.17	4.45	9.12	3.28	10.28	17.21%	34.43%	51.64%	6.44	7.12
Sn, ppm	0.42	0.06	0.30	0.54	0.24	0.59	14.30%	28.60%	42.90%	0.40	0.44
Sr, ppm	34.2	1.62	30.9	37.4	29.3	39.0	4.75%	9.49%	14.24%	32.4	35.9
Ta, ppm	< 0.01	IND	IND	IND	IND	IND	IND	IND	IND	IND	IND
Tb, ppm	0.30	0.009	0.29	0.32	0.28	0.33	2.84%	5.68%	8.52%	0.29	0.32
Te, ppm	0.033	0.008	0.018	0.048	0.010	0.055	22.95%	45.90%	68.85%	0.031	0.034
Th, ppm	3.75	0.267	3.21	4.28	2.95	4.55	7.11%	14.23%	21.34%	3.56	3.93
Ti, wt.%	< 0.005	IND	IND	IND	IND	IND	IND	IND	IND	IND	IND
TI, ppm	0.12	0.012	0.10	0.15	0.09	0.16	9.51%	19.03%	28.54%	0.12	0.13
U, ppm	11.3	0.81	9.7	12.9	8.9	13.7	7.16%	14.33%	21.49%	10.7	11.9
V, ppm	39.2	2.84	33.5	44.8	30.7	47.7	7.24%	14.48%	21.72%	37.2	41.1
W, ppm	0.49	0.09	0.32	0.66	0.23	0.75	17.62%	35.25%	52.87%	0.47	0.51
Y, ppm	6.98	0.379	6.22	7.74	5.84	8.12	5.42%	10.85%	16.27%	6.63	7.33
Yb, ppm	0.60	0.020	0.56	0.63	0.54	0.65	3.30%	6.60%	9.90%	0.57	0.63
Zn, ppm	31.5	2.88	25.7	37.3	22.9	40.1	9.15%	18.30%	27.45%	29.9	33.1
Zr, ppm	13.4	0.79	11.8	15.0	11.0	15.8	5.92%	11.83%	17.75%	12.7	14.1

SI unit equivalents: ppm, parts per million  $\equiv$  mg/kg  $\equiv$  µg/g  $\equiv$  0.0001 wt.%  $\equiv$  1000 ppb, parts per billion.

Note: intervals may appear asymmetric due to rounding; the number of decimal places quoted does not imply accuracy of the certified value to this level but are given to minimise rounding errors when calculating 2SD and 3SD windows.

### Constituent Unit Value Constituent Unit Value Constituent Unit Value **Borate Fusion XRF** 170 < 10 Na<sub>2</sub>O wt.% 0.061 $V_2O_5$ As ppm ppm Bi < 10 128 Zn 45.0 Ni ppm ppm ppm Cd < 10 Pb 94 Zr 100 ppm ppm ppm CI 288 Sb < 10 ppm ppm Мо < 10 27.5 Sn ppm ppm Thermogravimetry H<sub>2</sub>Owt.% 0.300 Sulphuric Acid 10% Leach Cu wt.% 1.07 **Peroxide Fusion ICP** Be 1.53 ppm 2.45 In ppm 0.20 Sn ppm Cd < 10 3.74 Те < 1 Мо ppm ppm ppm 1.44 Ge Nb 11.0 ΤI < 0.5 ppm ppm ppm Ηf 3.00 < 0.1 W 3.23 ppm Re ppm ppm < 0.1 Se 10.7 Zr 119 Hg ppm ppm ppm

Table 2. Indicative Values for OREAS 555.

SI unit equivalents: ppm (parts per million)  $\equiv$  mg/kg  $\equiv$  µg/g  $\equiv$  0.0001 wt.%  $\equiv$  1000 ppb (parts per billion). Note: the number of significant figures reported is not a reflection of the level of certainty of stated values. They are instead an artefact of ORE's in-house CRM-specific LIMS.



			Table	Z COntin	ueu.		Table 2 Continued.											
Constituent	Unit	Value	Constituent	Unit	Value	Constituent	Unit	Value										
4-Acid Diges	stion	•			•													
В	ppm	10.2	Те	ppm	0.057													
Hg	ppm	0.057	Ti	wt.%	0.186													
Aqua Regia	Digestio	n																
Au	ppm	0.009	Nb	ppm	< 0.05	Sm	ppm	2.21										
В	ppm	11.0	Pd	ppb	< 10	Tm	ppm	0.092										
Ge	ppm	0.049	Pt	ppb	15.0													
Na	wt.%	0.015	Si	wt.%	0.085													

Table 2 continued.

Note: the number of significant figures reported is not a reflection of the level of certainty of stated values. They are instead an artefact of ORE's in-house CRM-specific LIMS.

### INTRODUCTION

OREAS reference materials are intended to provide a low-cost method of evaluating and improving the quality of analysis of geological samples. To the geologist they provide a means of implementing quality control in analytical data sets generated in exploration from the grass roots level through to prospect evaluation, and in grade control at mining operations. To the analyst they provide an effective means of calibrating analytical equipment, assessing new techniques and routinely monitoring in-house procedures. OREAS reference materials enable users to successfully achieve process control of these tasks because the observed variance from repeated analysis has its origin almost exclusively in the analytical process rather than the reference material itself. In evaluating laboratory performance with this CRM, the section headed 'Instructions for correct use' should be read carefully.

Table 1 provides performance gate intervals for the certified values. Table 2 shows indicative values, Table 3 provides some indicative physical properties and Table 4 presents the 95% confidence and tolerance limits for all certified values. Tabulated results of all elements together with uncorrected means, medians, standard deviations, relative standard deviations and per cent deviation of lab means from the corrected mean of means (PDM<sup>3</sup>) are presented in the detailed certification data for this CRM (**OREAS 555-DataPack.1.1.210420\_173433.xlsx**).

Results are also presented in scatter plots for Co and Cu by 4-acid digestion and peroxide fusion ICP in Figures 1 to 4 respectively, together with  $\pm 3$ SD (magenta) and  $\pm 5\%$  (yellow) control lines and certified value (green line). Accepted individual results are coloured blue and individual and dataset outliers are identified in red and violet, respectively.

### SOURCE MATERIAL

OREAS 555 was prepared from a blend of copper-cobalt primary ore materials supplied by Metorex (subsidiary of Jinchuan Group) from the Dilala Est Copper Cobalt Project, located within the Kolwezi Klippe area of Lualaba Province (Democratic Republic of the Congo). Kolwezi is ~320 kilometres northwest from Lubumbashi, the provincial capital of Haut Katanga Province. Copper-cobalt ores within the Kolwezi Klippe area are stratiform, sediment-hosted deposits hosted within Neoproterozoic sedimentary rocks of the Central



African Copperbelt. Primary mineralisation typically consists of bornite, chalcopyrite and cobalt sulphides (linnaeite and carrollite) hosted within dolomitic argillite, shales, sandstone and dolomite horizons.

### PERFORMANCE GATES

Table 1 above shows intervals calculated for two and three standard deviations. As a guide these intervals may be regarded as warning or rejection for multiple 2SD outliers, or rejection for individual 3SD outliers in QC monitoring, although their precise application should be at the discretion of the QC manager concerned (also see 'Intended Use' section below). Westgard Rules extend the basics of single-rule QC monitoring using multi-rules (for more information visit www.westgard.com/mltirule.htm). A second method utilises a 5% window calculated directly from the certified value.

Standard deviation is also shown in relative percent for one, two and three relative standard deviations (1RSD, 2RSD and 3RSD) to facilitate an appreciation of the magnitude of these numbers and a comparison with the 5% window. Caution should be exercised when concentration levels approach lower limits of detection of the analytical methods employed as performance gates calculated from standard deviations tend to be excessively wide whereas those determined by the 5% method are too narrow. One approach used at commercial laboratories is to set the acceptance criteria at twice the detection level (DL)  $\pm$  10%.

*i.e.* Certified Value ± 10% ± 2DL (adapted from Govett, 1983).

### COMMINUTION AND HOMOGENISATION PROCEDURES

The material constituting OREAS 555 was prepared in the following manner:

- Drying to constant mass at 105° Celsius;
- Multi-stage milling of each source material to achieve a particle size distribution of >98% passing 75 microns;
- Preliminary homogenisation of each source material;
- Representative sampling and check assaying of each source material;
- Blending in appropriate proportions to achieve target grades;
- Packaging in 10g units sealed in laminated foil pouches and 1000g units in plastic jars.

### PHYSICAL PROPERTIES

OREAS 555 was tested at ORE Research & Exploration Pty Ltd's onsite facility for various physical properties. Table 3 presents these findings that should be used for informational purposes only.

		•	
Bulk Density (g/L)	Moisture%	Munsell Notation <sup>‡</sup>	Munsell Color <sup>‡</sup>
823.6	0.46	N6	Medium Light Gray

### Table 3. Physical properties of OREAS 555.

<sup>‡</sup>The Munsell Rock Color Chart helps geologists and archeologists communicate with colour more effectively by cross-referencing ISCC-NBS colour names with unique Munsell alpha-numeric colour notations for rock colour samples.



### ANALYTICAL PROGRAM

Thirty analytical laboratories participated in the program to characterise the elements reported in Table 1. The following methods were employed:

- Lithium borate fusion whole rock analysis package by X-ray fluorescence (up to 19 laboratories depending on the element);
- Thermogravimetry: Loss on Ignition (LOI) at 1000°C (13 laboratories used a thermogravimetric analyser, 7 laboratories included LOI with their fusion package and 4 laboratories used conventional muffle furnace);
- C and S by infrared combustion furnace/CS analyser (27 laboratories);
- Cu and Co by \*5% sulphuric acid leach with ICP or AAS finish (up to 19 laboratories);
- Cu and Co by \*10% sulphuric acid leach with ICP or AAS finish (up to 12 laboratories);
- Sodium peroxide fusion with full suite elemental package by ICP-OES and/or MS finish (up to 20 laboratories depending on the element);
- 4-acid digestion for full suite elemental package by ICP-OES and MS finish (up to 26 laboratories depending on the element);
- Aqua regia digestion for full elemental suite ICP-OES and ICP-MS (up to 26 laboratories depending on the element).

\*See 'Appendix' for specified methodology

For the round robin program ten 400g test units were taken at predetermined intervals immediately following homogenisation and are considered representative of the entire prepared batch. The six samples received by each laboratory were obtained by taking two 25g scoop splits from each of three separate 400g test units. This format enabled nested ANOVA treatment of the results to evaluate homogeneity, i.e., to ascertain whether between-unit variance is greater than within-unit variance (see 'Homogeneity Evaluation' section below).

### STATISTICAL ANALYSIS

**Standard Deviation** intervals (see Table 1) provide an indication of a level of performance that might reasonably be expected from a laboratory being monitored by this CRM in a QA/QC program. They take into account errors attributable to measurement uncertainty and CRM variability. For an effective CRM the contribution of the latter should be negligible in comparison to measurement errors. The Standard Deviation values include all sources of measurement uncertainty: between-laboratory variance, within-run variance (precision errors) and CRM variability.

In the application of SD's in monitoring performance it is important to note that not all laboratories function at the same level of proficiency and that different methods in use at a particular laboratory have differing levels of precision. Each laboratory has its own inherent SD (for a specific concentration level and analyte-method pair) based on the analytical process and this SD is not directly related to the round robin program (see Intended Use section for more detail).

The SD for each analyte's certified value is calculated from the same filtered data set used to determine the certified value, i.e., after removal of all individual, lab dataset (batch) and



3SD outliers (single iteration). These outliers can only be removed after the absolute homogeneity of the CRM has been independently established, i.e., the outliers must be confidently deemed to be analytical rather than arising from inhomogeneity of the CRM. *The standard deviation is then calculated for each analyte from the pooled accepted analyses generated from the certification program.* 

**Certified Values, Confidence Limits and Tolerance Limits** (Table 4) have been determined for each analyte following removal of individual, laboratory dataset (batch) and 3SD outliers (single iteration).

**95% Confidence Limits** are inversely proportional to the number of participating laboratories and inter-laboratory agreement. It is a measure of the reliability of the certified value. A 95% confidence interval indicates a 95% probability that the true value of the analyte under consideration lies between the upper and lower limits. **95% Confidence Limits should not be used as control limits for laboratory performance.** 

**Indicative (uncertified) values** (Table 2) are provided where i) a laboratory reported analytes beyond those requested; ii) the number of laboratories reporting a particular analyte is insufficient (< 5) to support certification; iii) inter-laboratory consensus is poor; or iv) a significant proportion of results are outlying.

For individual outliers within a laboratory batch the z-score test is used in combination with a second method that determines the per cent deviation of the individual value from the batch median. Outliers in general are selected on the basis of z-scores > 2.5 and with per cent deviations (i) > 3 and (ii) more than three times the average absolute per cent deviation for the batch. In certain instances, statistician's prerogative has been employed in discriminating outliers. Each laboratory data set mean is tested for outlying status based on z-score discrimination and rejected if > 2.5. After individual and laboratory data set (batch) outliers have been eliminated a non-iterative 3 standard deviation filter is applied, with those values lying outside this window also relegated to outlying status.

Constituent	Certified	95% Confic	lence Limits	95% Toler	ance Limits						
Constituent	Value	Low	High	Low	High						
Borate Fusion XRF											
Al <sub>2</sub> O <sub>3</sub> , Aluminium(III) oxide (wt.%)	7.75	7.71	7.79	7.70	7.80						
BaO, Barium oxide (ppm)	683	639	728	638	729						
CaO, Calcium oxide (wt.%)	4.36	4.32	4.39	4.33	4.39						
Co, Cobalt (wt.%)	1.13	1.11	1.15	1.12	1.14						
Cr <sub>2</sub> O <sub>3</sub> , Chromium(III) oxide (ppm)	97	86	108	IND	IND						
Cu, Copper (wt.%)	2.28	2.25	2.32	2.26	2.31						
Fe <sub>2</sub> O <sub>3</sub> , Iron(III) oxide (wt.%)	1.57	1.55	1.59	1.56	1.59						
K <sub>2</sub> O, Potassium oxide (wt.%)	1.54	1.54	1.55	1.53	1.56						
MgO, Magnesium oxide (wt.%)	6.78	6.72	6.83	6.71	6.84						
MnO, Manganese oxide (wt.%)	0.100	0.097	0.102	0.098	0.101						
P <sub>2</sub> O <sub>5</sub> , Phosphorus(V) oxide (wt.%)	0.124	0.119	0.128	0.122	0.125						
SiO <sub>2</sub> , Silicon dioxide (wt.%)	61.51	61.23	61.79	61.22	61.80						

Table 4. 95% Confidence & Tolerance Limits for OREAS 555.

SI unit equivalents: ppm, parts per million  $\equiv$  mg/kg  $\equiv$  µg/g  $\equiv$  0.0001 wt.%  $\equiv$  1000 ppb, parts per billion.



Constituent	Certified	95% Confid	ence Limits	95% Toler	ance Limits
Constituent	Value	Low	High	Low	High
Borate Fusion XRF continued					
SO <sub>3</sub> , Sulphur trioxide (wt.%)	2.82	2.79	2.86	2.78	2.87
SrO, Strontium oxide (ppm)	88	74	102	IND	IND
TiO <sub>2</sub> , Titanium dioxide (wt.%)	0.438	0.432	0.443	0.426	0.449
Thermogravimetry					
LOI <sup>1000</sup> , Loss On Ignition @1000°C (wt.%)	8.95	8.74	9.15	8.80	9.09
Infrared Combustion			1		1
C, Carbon (wt.%)	2.28	2.26	2.29	2.26	2.30
S, Sulphur (wt.%)	1.11	1.10	1.12	1.09	1.13
Sulphuric Acid 5% Leach			1		
Co, Cobalt (wt.%)	0.469	0.434	0.504	0.458	0.480
Cu, Copper (wt.%)	0.881	0.852	0.910	0.868	0.894
Sulphuric Acid 10% Leach			1		1
Co, Cobalt (wt.%)	0.477	0.448	0.506	0.463	0.491
Peroxide Fusion ICP			1		1
Ag, Silver (ppm)	< 1	IND	IND	IND	IND
Al, Aluminium (wt.%)	4.05	4.01	4.09	3.95	4.15
As, Arsenic (ppm)	35.2	32.1	38.2	32.8	37.6
B, Boron (ppm)	279	259	300	272	287
Ba, Barium (ppm)	624	609	640	606	643
Bi, Bismuth (ppm)	4.42	4.10	4.75	4.00	4.85
Ca, Calcium (wt.%)	3.10	3.06	3.15	3.02	3.18
Ce, Cerium (ppm)	63	63	64	62	65
Co, Cobalt (wt.%)	1.14	1.13	1.16	1.12	1.17
Cr, Chromium (ppm)	66	58	74	62	70
Cs, Caesium (ppm)	1.65	1.57	1.73	IND	IND
Cu, Copper (wt.%)	2.27	2.25	2.30	2.22	2.32
Dy, Dysprosium (ppm)	3.63	3.40	3.86	3.41	3.85
Er, Erbium (ppm)	2.16	2.07	2.24	2.01	2.31
Eu, Europium (ppm)	0.72	0.67	0.77	0.64	0.80
Fe, Iron (wt.%)	1.11	1.10	1.13	1.08	1.15
Ga, Gallium (ppm)	12.0	11.3	12.7	11.3	12.6
Gd, Gadolinium (ppm)	4.23	3.90	4.55	3.95	4.50
Ho, Holmium (ppm)	0.75	0.70	0.79	0.70	0.80
K, Potassium (wt.%)	1.32	1.29	1.34	1.28	1.35
La, Lanthanum (ppm)	34.8	33.3	36.3	33.5	36.1
Li, Lithium (ppm)	86	81	92	83	90
Lu, Lutetium (ppm)	0.30	0.26	0.33	0.27	0.33
Mg, Magnesium (wt.%)	4.06	4.03	4.09	4.00	4.13



Canatituant	Certified	95% Confidence Limits		95% Tolerance Limits	
Constituent	Value	Low	High	Low	High
Peroxide Fusion ICP continued					
Mn, Manganese (wt.%)	0.076	0.075	0.078	0.074	0.078
Nd, Neodymium (ppm)	26.3	25.4	27.1	25.2	27.3
Ni, Nickel (ppm)	32.8	23.4	42.2	29.2	36.4
P, Phosphorus (wt.%)	0.055	0.053	0.058	IND	IND
Pb, Lead (ppm)	14.0	12.4	15.7	IND	IND
Pr, Praseodymium (ppm)	7.05	6.68	7.41	6.75	7.34
Rb, Rubidium (ppm)	58	57	59	56	60
S, Sulphur (wt.%)	1.09	1.07	1.10	1.06	1.12
Sb, Antimony (ppm)	1.40	1.09	1.72	IND	IND
Sc, Scandium (ppm)	8.38	7.34	9.41	IND	IND
Si, Silicon (wt.%)	29.12	28.70	29.54	28.51	29.73
Sm, Samarium (ppm)	4.44	4.20	4.69	4.04	4.84
Sr, Strontium (ppm)	59	56	62	57	61
Ta, Tantalum (ppm)	0.80	0.71	0.90	IND	IND
Tb, Terbium (ppm)	0.60	0.57	0.63	0.58	0.63
Th, Thorium (ppm)	8.17	7.97	8.37	7.87	8.47
Ti, Titanium (wt.%)	0.261	0.257	0.266	0.252	0.270
Tm, Thulium (ppm)	0.35	0.32	0.37	0.31	0.38
U, Uranium (ppm)	15.1	14.6	15.5	14.4	15.7
V, Vanadium (ppm)	105	103	108	100	111
Y, Yttrium (ppm)	20.7	19.8	21.7	19.7	21.8
Yb, Ytterbium (ppm)	2.07	1.85	2.28	1.91	2.22
Zn, Zinc (ppm)	43.5	34.9	52.1	39.5	47.5
*4-Acid Digestion					1
Ag, Silver (ppm)	0.321	0.305	0.336	0.297	0.345
Al, Aluminium (wt.%)	4.07	4.02	4.12	4.00	4.14
As, Arsenic (ppm)	36.1	35.3	36.9	34.6	37.6
Ba, Barium (ppm)	623	615	632	608	638
Be, Beryllium (ppm)	1.96	1.92	2.01	1.89	2.04
Bi, Bismuth (ppm)	4.25	4.12	4.38	4.15	4.35
Ca, Calcium (wt.%)	3.11	3.08	3.14	3.06	3.16
Cd, Cadmium (ppm)	0.14	0.13	0.14	IND	IND
Ce, Cerium (ppm)	56	54	58	54	57
Co, Cobalt (wt.%)	1.16	1.14	1.18	1.14	1.18
Cr, Chromium (ppm)	43.9	40.1	47.7	40.5	47.4
Cs, Caesium (ppm)	1.61	1.58	1.64	1.55	1.67
Cu, Copper (wt.%)	2.29	2.27	2.31	2.25	2.33

\*<u>Four acid digestion</u> quantitatively dissolves nearly all minerals in the majority of geological samples however, some refractory minerals may only be partially digested.



Constituent	Certified	95% Confidence Limits		95% Tolerance Limits	
Constituent	Value	Low	High	Low	High
*4-Acid Digestion continued					
Dy, Dysprosium (ppm)	3.25	3.09	3.41	3.10	3.41
Er, Erbium (ppm)	1.84	1.72	1.96	1.76	1.91
Eu, Europium (ppm)	0.70	0.67	0.74	0.67	0.74
Fe, Iron (wt.%)	1.10	1.08	1.12	1.08	1.12
Ga, Gallium (ppm)	11.5	11.3	11.8	11.3	11.8
Gd, Gadolinium (ppm)	3.86	3.77	3.95	3.68	4.03
Ge, Germanium (ppm)	0.085	0.065	0.105	IND	IND
Hf, Hafnium (ppm)	2.59	2.49	2.69	2.48	2.70
Ho, Holmium (ppm)	0.64	0.59	0.69	0.61	0.67
In, Indium (ppm)	0.14	0.14	0.15	0.13	0.15
K, Potassium (wt.%)	1.31	1.29	1.33	1.28	1.33
La, Lanthanum (ppm)	28.5	27.1	29.9	27.7	29.3
Li, Lithium (ppm)	83	81	84	81	84
Lu, Lutetium (ppm)	0.26	0.24	0.28	0.24	0.29
Mg, Magnesium (wt.%)	4.07	4.03	4.11	4.00	4.14
Mn, Manganese (wt.%)	0.074	0.073	0.075	0.073	0.075
Mo, Molybdenum (ppm)	3.14	3.03	3.24	3.04	3.23
Na, Sodium (wt.%)	0.044	0.042	0.047	0.043	0.046
Nb, Niobium (ppm)	8.20	7.45	8.95	7.89	8.51
Nd, Neodymium (ppm)	23.5	22.2	24.9	22.9	24.2
Ni, Nickel (ppm)	29.5	29.0	30.1	28.5	30.5
P, Phosphorus (wt.%)	0.055	0.054	0.056	0.053	0.057
Pb, Lead (ppm)	12.9	12.5	13.3	12.4	13.4
Pr, Praseodymium (ppm)	6.27	5.95	6.60	6.09	6.45
Rb, Rubidium (ppm)	58	57	59	57	60
Re, Rhenium (ppm)	0.030	0.030	0.030	0.027	0.033
S, Sulphur (wt.%)	1.12	1.10	1.13	1.09	1.14
Sb, Antimony (ppm)	1.47	1.43	1.52	1.42	1.52
Sc, Scandium (ppm)	8.72	8.60	8.85	8.48	8.97
Se, Selenium (ppm)	6.97	6.54	7.40	6.43	7.51
Sm, Samarium (ppm)	4.22	4.03	4.42	4.05	4.40
Sn, Tin (ppm)	1.65	1.60	1.70	1.49	1.81
Sr, Strontium (ppm)	54	53	55	53	55
Ta, Tantalum (ppm)	0.60	0.52	0.69	0.57	0.63
Tb, Terbium (ppm)	0.57	0.54	0.60	0.55	0.59
Th, Thorium (ppm)	8.02	7.84	8.19	7.84	8.20
TI, Thallium (ppm)	0.34	0.33	0.35	0.32	0.36

\*<u>Four acid digestion</u> quantitatively dissolves nearly all minerals in the majority of geological samples however, some refractory minerals may only be partially digested.



Constituent	Certified	95% Confidence Limits		95% Tolerance Limits	
Constituent	Value	Low	High	Low	High
*4-Acid Digestion continued					
Tm, Thulium (ppm)	0.27	0.25	0.29	0.25	0.29
U, Uranium (ppm)	14.5	14.1	14.9	14.1	14.9
V, Vanadium (ppm)	104	102	106	102	106
W, Tungsten (ppm)	1.56	1.48	1.65	IND	IND
Y, Yttrium (ppm)	16.6	16.3	16.9	16.2	17.0
Yb, Ytterbium (ppm)	1.76	1.66	1.86	1.67	1.85
Zn, Zinc (ppm)	36.1	35.2	37.1	34.7	37.5
Zr, Zirconium (ppm)	92	90	94	89	95
Aqua Regia Digestion	·				
Ag, Silver (ppm)	0.266	0.258	0.274	0.241	0.291
Al, Aluminium (wt.%)	1.45	1.38	1.51	1.41	1.49
As, Arsenic (ppm)	33.6	32.4	34.7	32.7	34.5
Ba, Barium (ppm)	149	138	161	143	155
Be, Beryllium (ppm)	1.07	1.05	1.10	1.03	1.11
Bi, Bismuth (ppm)	3.83	3.72	3.93	3.71	3.94
Ca, Calcium (wt.%)	3.03	2.98	3.08	2.97	3.09
Cd, Cadmium (ppm)	0.13	0.13	0.14	IND	IND
Ce, Cerium (ppm)	21.6	20.1	23.1	20.9	22.3
Co, Cobalt (wt.%)	1.01	0.96	1.06	0.99	1.04
Cr, Chromium (ppm)	20.6	20.0	21.1	19.5	21.6
Cs, Caesium (ppm)	0.34	0.28	0.39	0.32	0.36
Cu, Copper (wt.%)	2.26	2.23	2.29	2.21	2.31
Dy, Dysprosium (ppm)	1.56	1.45	1.67	IND	IND
Er, Erbium (ppm)	0.69	0.67	0.71	IND	IND
Eu, Europium (ppm)	0.40	0.36	0.43	IND	IND
Fe, Iron (wt.%)	0.983	0.965	1.001	0.964	1.002
Ga, Gallium (ppm)	4.15	3.93	4.37	3.99	4.30
Gd, Gadolinium (ppm)	2.22	1.90	2.55	2.15	2.30
Hf, Hafnium (ppm)	0.38	0.35	0.41	0.36	0.41
Hg, Mercury (ppm)	0.030	0.027	0.033	IND	IND
Ho, Holmium (ppm)	0.28	0.26	0.30	IND	IND
In, Indium (ppm)	0.11	0.10	0.11	0.10	0.11
K, Potassium (wt.%)	0.225	0.214	0.237	0.216	0.235
La, Lanthanum (ppm)	8.50	7.67	9.32	8.15	8.84
Li, Lithium (ppm)	64	60	67	62	65
Lu, Lutetium (ppm)	0.089	0.074	0.105	IND	IND
Mg, Magnesium (wt.%)	3.79	3.73	3.85	3.72	3.86

\*<u>Four acid digestion</u> quantitatively dissolves nearly all minerals in the majority of geological samples however, some refractory minerals may only be partially digested.



Table 4 continued.							
Constituent	Certified	95% Confidence Limits		95% Tolerance Limits			
Constituent	Value	Low	High	Low	High		
Aqua Regia Digestion continued							
Mn, Manganese (wt.%)	0.073	0.071	0.074	0.072	0.074		
Mo, Molybdenum (ppm)	2.84	2.74	2.94	2.75	2.93		
Nd, Neodymium (ppm)	9.41	8.16	10.65	9.07	9.74		
Ni, Nickel (ppm)	26.1	25.1	27.2	25.3	27.0		
P, Phosphorus (wt.%)	0.050	0.049	0.051	0.048	0.051		
Pb, Lead (ppm)	9.97	9.56	10.38	9.72	10.22		
Pr, Praseodymium (ppm)	2.00	1.40	2.61	1.84	2.16		
Rb, Rubidium (ppm)	8.60	7.92	9.29	8.29	8.92		
Re, Rhenium (ppm)	0.030	0.029	0.031	0.028	0.032		
S, Sulphur (wt.%)	1.03	0.97	1.09	1.01	1.05		
Sb, Antimony (ppm)	0.96	0.91	1.01	0.92	1.01		
Sc, Scandium (ppm)	4.54	4.37	4.72	4.39	4.69		
Se, Selenium (ppm)	6.78	6.11	7.45	6.37	7.19		
Sn, Tin (ppm)	0.42	0.38	0.45	0.38	0.45		
Sr, Strontium (ppm)	34.2	33.4	34.9	33.4	34.9		
Ta, Tantalum (ppm)	< 0.01	IND	IND	IND	IND		
Tb, Terbium (ppm)	0.30	0.30	0.31	0.29	0.32		
Te, Tellurium (ppm)	0.033	0.029	0.037	IND	IND		
Th, Thorium (ppm)	3.75	3.62	3.87	3.64	3.85		
Ti, Titanium (wt.%)	< 0.005	IND	IND	IND	IND		
Tl, Thallium (ppm)	0.12	0.12	0.13	IND	IND		
U, Uranium (ppm)	11.3	10.9	11.7	11.0	11.6		
V, Vanadium (ppm)	39.2	37.9	40.5	38.1	40.2		
W, Tungsten (ppm)	0.49	0.45	0.53	0.44	0.54		
Y, Yttrium (ppm)	6.98	6.80	7.17	6.79	7.17		
Yb, Ytterbium (ppm)	0.60	0.58	0.61	IND	IND		
Zn, Zinc (ppm)	31.5	30.1	32.9	30.3	32.7		
Zr, Zirconium (ppm)	13.4	13.0	13.8	12.9	13.9		

Note: intervals may appear asymmetric due to rounding; IND = indeterminate (due to reading resolution error).

### Homogeneity Evaluation

The tolerance limits (ISO 16269:2014) shown in Table 4 were determined using an analysis of precision errors method and are considered a conservative estimate of true homogeneity. The meaning of tolerance limits may be illustrated for copper by fusion with XRF, where 99% of the time (1- $\alpha$ =0.99) at least 95% of subsamples ( $\rho$ =0.95) will have concentrations lying between 2.26 and 2.31 wt.%. Put more precisely, this means that if the same number of subsamples were taken and analysed in the same manner repeatedly, 99% of the tolerance intervals so constructed would cover at least 95% of the total population, and 1% of the tolerance intervals would cover less than 95% of the total population (ISO Guide 35). Please note that tolerance limits pertain to the



# homogeneity of the CRM only and should not be used as control limits for laboratory performance.

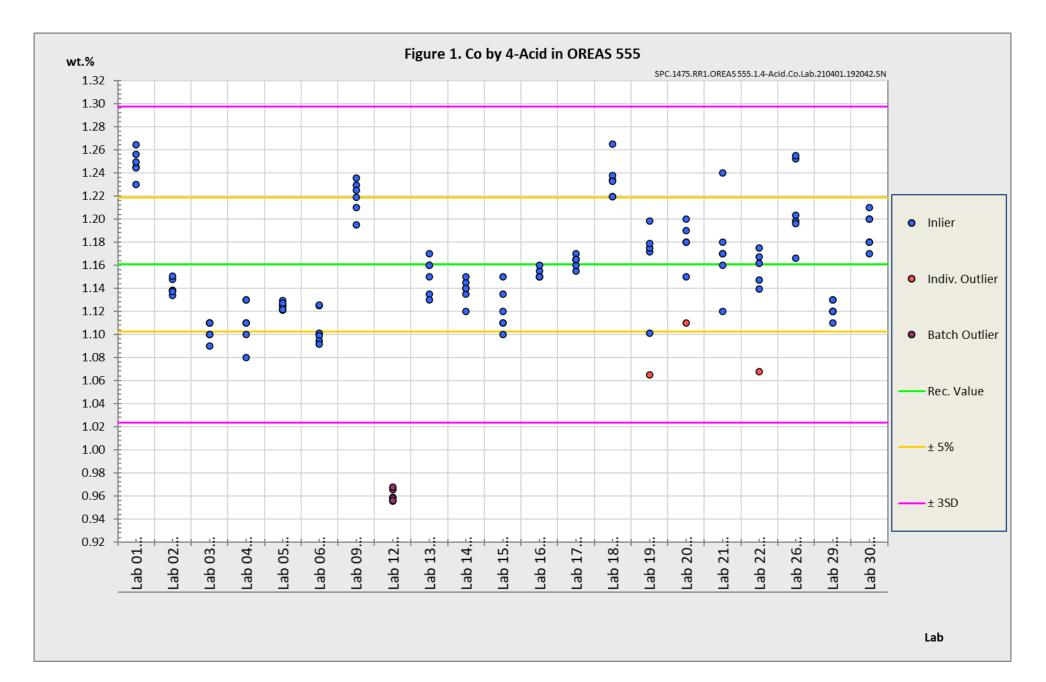
Based on the statistical analysis of the results of the inter-laboratory certification program it can be concluded that OREAS 555 is sufficiently homogenous and fit-for-purpose as a certified reference material (see 'Intended Use' below).

### PARTICIPATING LABORATORIES

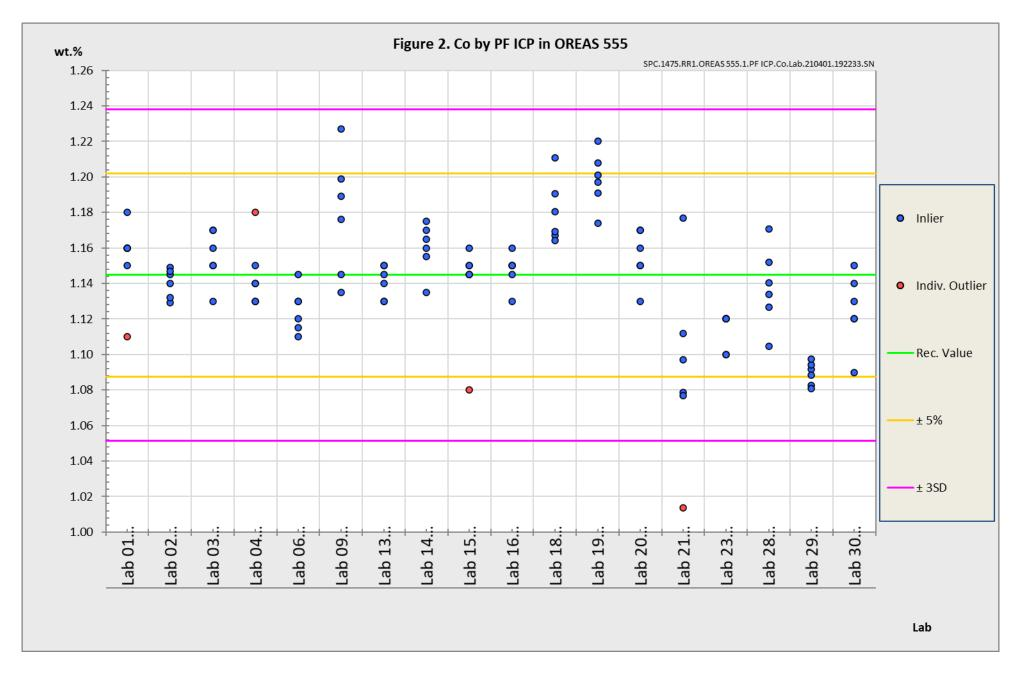
- 1. Actlabs, Ancaster, Ontario, Canada
- 2. AGAT Laboratories, Mississauga, Ontario, Canada
- 3. AH Knight, Kitwe, Copperbelt, Zambia
- 4. AH Knight, Lumwana, Mwinilunga, Zambia
- 5. ALS, Brisbane, QLD, Australia
- 6. ALS, Johannesburg, South Africa
- 7. ALS, Lima, Peru
- 8. ALS, Loughrea, Galway, Ireland
- 9. ALS, Vancouver, BC, Canada
- 10. American Assay Laboratories, Sparks, Nevada, USA
- 11. Bureau Veritas Commodities Canada Ltd, Vancouver, BC, Canada
- 12. Bureau Veritas Geoanalytical, Adelaide, SA, Australia
- 13. Bureau Veritas Geoanalytical, Perth, WA, Australia
- 14. Carsurin, Kendari, Sulawesi, Indonesia
- 15. Inspectorate (BV), Lima, Peru
- 16. Intertek Genalysis, Perth, WA, Australia
- 17. Intertek Testing Services Philippines, Cupang, Muntinlupa, Philippines
- 18. MSALABS, Vancouver, BC, Canada
- 19. Nagrom, Perth, WA, Australia
- 20. Ontario Geological Survey, Sudbury, Ontario, Canada
- 21. PT Geoservices Ltd, Cikarang, Jakarta Raya, Indonesia
- 22. PT Intertek Utama Services, Jakarta Timur, DKI Jakarta, Indonesia
- 23. Robinson International Afrique SAS, Lubumbashi, Katanga, Democratic Republic of the Congo
- 24. Ruashi Mine Site Laboratory, Lubumbashi, Katanga, Democratic Republic of the Congo
- 25. Saskatchewan Research Council, Saskatoon, Saskatchewan, Canada
- 26. SGS, Randfontein, Gauteng, South Africa
- 27. SGS Canada Inc., Vancouver, BC, Canada
- 28. SGS del Peru, Lima, Peru
- 29. SGS Geosol Laboratorios Ltda, Vespasiano, Minas Gerais, Brazil
- 30. UIS Analytical Services, Centurion, South Africa

# Please note: To preserve anonymity, the above numbered alphabetical list of participating laboratories does not correspond with the Lab ID numbering on the scatter plots below.

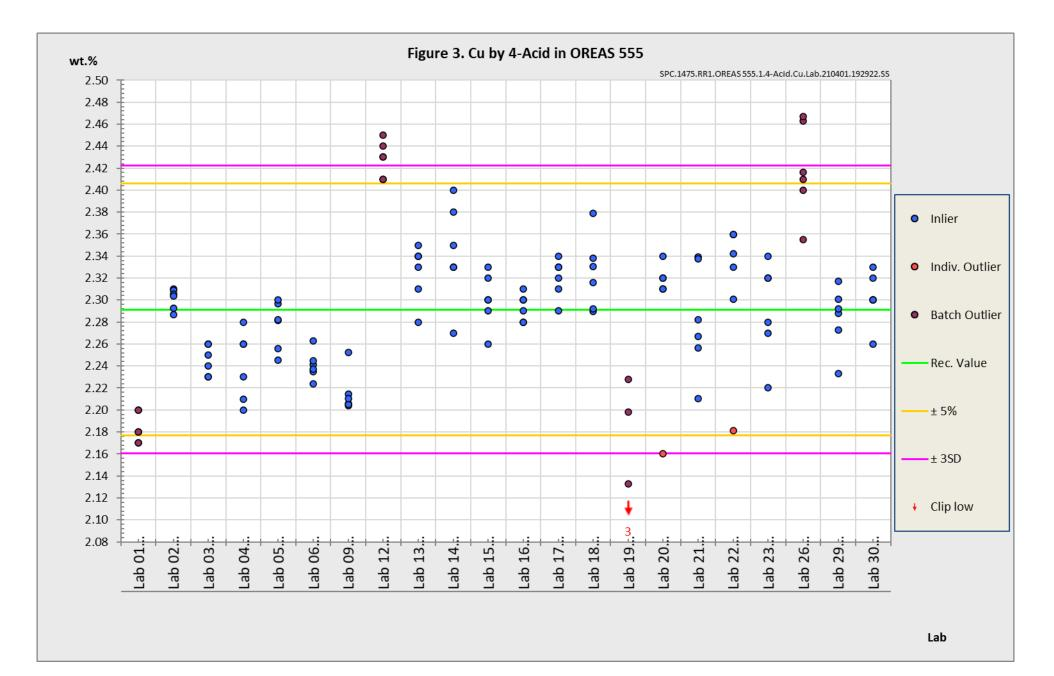




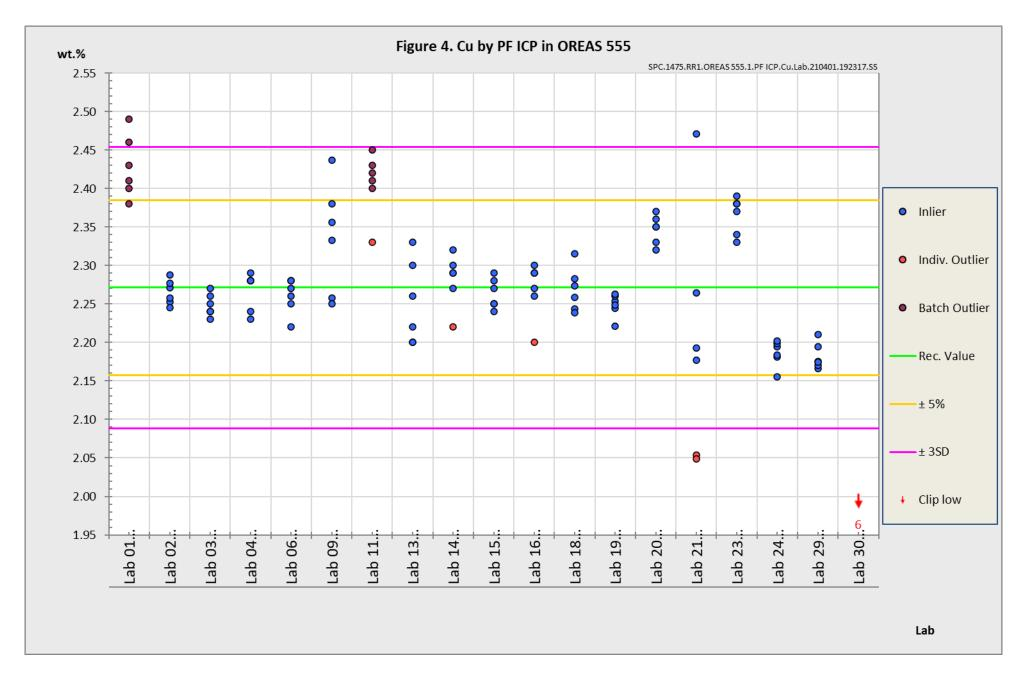














### PREPARER AND SUPPLIER

Certified reference material OREAS 555 was prepared and certified by:



ORE Research & Exploration Pty Ltd 37A Hosie Street Bayswater North VIC 3153 AUSTRALIA 
 Tel:
 +613-9729 0333

 Fax:
 +613-9729 8338

 Web:
 www.oreas.com

 Email:
 info@ore.com.au

### METROLOGICAL TRACEABILITY

The analytical samples were selected in a manner to represent the entire batch of prepared CRM. This 'representivity' was maintained in each submitted laboratory sample batch and ensures the user that the data is traceable from sample selection through to the analytical results that underlie the consensus values. Each analytical data set has been validated by its assayer through the inclusion of internal reference materials and QC checks during analysis.

The laboratories were chosen on the basis of their competence (from past performance in inter-laboratory programs undertaken by ORE Pty Ltd) for a particular analytical method, analyte or analyte suite, and sample matrix. Most of these laboratories have and maintain ISO 17025 accreditation. The certified values presented in this report are calculated from the means of accepted data following robust statistical treatment as detailed in this report.

Guide ISO/TR 16476:2016, section 5.3.1 describes metrological traceability in reference materials as it pertains to the transformation of the measurand. In this section it states, *"Although the determination of the property value itself can be made traceable to appropriate units through, for example, calibration of the measurement equipment used, steps like the transformation of the sample from one physical (chemical) state to another cannot. Such transformations may only be compared with a reference (when available), or among themselves. For some transformations, reference methods have been defined and may be used in certification projects to evaluate the uncertainty associated with such a transformation. In other cases, only a comparison among different laboratories using the same method is possible. In this case, certification takes place on the basis of agreement among independent measurement results (see ISO Guide 35:2006, Clause 10)."* 

### COMMUTABILITY

The measurements of the results that underlie the certified values contained in this report were undertaken by methods involving pre-treatment (digestion/fusion) of the sample. This served to reduce the sample to a simple and well understood form permitting calibration using simple solutions of the CRM. Due to these methods being well understood and highly effective, commutability is not an issue for this CRM. Being matrix-matched, OREAS 555 will display similar behaviour in the relevant measurement process to the routine 'field' samples for which OREAS 555 is designated to monitor. To maintain commutability, care should be taken to always ensure 'matrix matching' as close as practically achievable. The matrix and mineralisation style of the CRM is described in the 'Source Material' section and users should select appropriate CRMs matching these attributes to their field samples.



### INTENDED USE

OREAS 555 is intended to cover all activities needed to produce a measurement result. This includes extraction, possible separation steps and the actual measurement process (the signal producing step). OREAS 555 may be used to calibrate the entire procedure by producing a pure substance CRM transformed into a calibration solution. OREAS 555 is intended for the following uses:

- For the monitoring of laboratory performance in the analysis of analytes reported in Table 1 in geological samples;
- For the verification of analytical methods for analytes reported in Table 1;
- For the calibration of instruments used in the determination of the concentration of analytes reported in Table 1.

### STABILITY AND STORAGE INSTRUCTIONS

OREAS 555 has been prepared from a blend of primary copper-cobalt ore samples. It contains minor sulphide (1.11 wt.% S) and in its unopened state and under normal conditions of storage has a shelf life beyond ten years. Its stability will be monitored at regular intervals and purchasers notified if any changes are observed.

### Single-use sachets

Following analysis of the CRM subsample it is the manufacturers' expectation that any remaining material is discarded. The stability of the material after opening the sachet is not within the scope of proper use. However, if opened sachets are resealed after opening, then under ordinary\* storage conditions the CRM will have a shelf-life beyond ten years.

\*ordinary storage conditions: means storage not in direct sunlight in a dry, clean, well ventilated area at temperatures between -5° and 50°C.

### Repeat-use packaging (e.g., 1kg plastic jars)

The stability of the CRM after opening the lid of the plastic jar is only affected by local atmospheric conditions with regard to oxidation and hygroscopic change. There is no segregation affect (please see our <u>Technical Note on Particle Segregation</u>).

The primary cause of change through oxidation is in relation to the breakdown of sulphide minerals to sulphates and is negligible for OREAS 555 given its sulphur concentration (1.11 wt.% S).

Hygroscopic change is the amount of absorbed moisture (weakly held H<sub>2</sub>O- molecules on the surface of exposed material) following exposure to the local atmosphere. Usually, equilibration of material to the local atmosphere will only occur if the material is spread into a thin (~2mm thick) layer and left exposed for a period of 2 hours. OREAS 555 contains a non-hygroscopic matrix and therefore, exposure to a local atmosphere that is significantly different (in terms of temperature and humidity) from the climate during manufacturing will have negligible impact on the precision of results. The 'Physical Properties' section indicates the approximate moisture concentration.



### INSTRUCTIONS FOR CORRECT USE

The certified values for OREAS 555 refer to the concentration level in its packaged state. It should not be dried prior to weighing and analysis.

1kg jars permit repeated sampling as long as the lid is promptly re-secured to prevent airborne contamination.

### Minimum sample size

As a practical guide, the minimum mass of sample used should match the typical mass that the laboratories used in the interlaboratory (round robin) certification program. This means that different sample masses should be used depending on the operationally defined methodology.

- Lithium borate fusion with X-ray fluorescence finish: ≥0.2g;
- Loss on Ignition (LOI) at 1000°C: ≥1g;
- C and S by infrared combustion furnace/CS analyser: ≥0.1g;
- Cu and Co by 5% sulphuric acid leach with ICP or AAS finish: 0.5g;
- Cu and Co by 10% sulphuric acid leach with ICP or AAS finish: ≥0.5g;
- Sodium peroxide fusion with ICP-OES and/or MS finish: ≥0.2g;
- 4-acid digestion with ICP-OES and/or MS finish: ≥0.25g;
- Aqua regia digestion with ICP-OES and/or MS finish: ≥0.5g.

### QC monitoring using multiples of the Standard Deviation (SD)

In the application of SD's in monitoring performance it is important to note that not all laboratories function at the same level of proficiency and that different methods in use at a particular laboratory have differing levels of precision. Each laboratory has its own inherent SD (for a specific concentration level and analyte-method pair) based on the analytical process and this SD is not directly related to the round robin program.

The majority of data generated in the round robin program was produced by a selection of world class laboratories. The SD's thus generated are more constrained than those that would be produced across a randomly selected group of laboratories. To produce more generally achievable SD's the 'pooled' SD's provided in this report include inter-laboratory bias. This 'one size fits all' approach may require revision at the discretion of the QC manager concerned following careful scrutiny of QC control charts.

The performance gates shown in Table 1 are intended only to be used as a first principle guide as to what a laboratory may be able to achieve. Over a period of time monitoring your own laboratory's data for this CRM, SD's should be calculated directly from your own laboratory's process. This will enable you to establish more specific performance gates that are fit for purpose for your application as well as the ability to monitor bias. If your long-term trend analysis shows an average value that is within the 95% confidence interval then generally there is no cause for concern in regard to bias.

It is important to note that in the analytical industry there is no standardisation of the aqua regia digestion process nor the 5% and 10% sulphuric acid leach process. These methods are partial empirical digests and differences in recoveries for various analytes are commonplace. These are caused by variations in the digest conditions and in the case for aqua regia digestion can include the ratio of nitric to hydrochloric acids, acid strength, temperatures, leach times and secondary digestions. Recoveries for sulphide-hosted base



metal sulphides approach total values, however, other analytes, in particular the lithophile elements, show greater sensitivity to method parameters. This can result in lack of consensus in an inter-laboratory certification program for these elements.

The approach applied here is to report certified values in those instances where reasonable agreement exists amongst a majority of participating laboratories. The results of specific laboratories may differ significantly from the certified values, but will, nonetheless, be valid and reproducible in the context of the specifics of the aqua regia method in use. Users of this reference material should, therefore, be mindful of this limitation when applying the certified values in a quality control program.

### HANDLING INSTRUCTIONS

Fine powders pose a risk to eyes and lungs and therefore standard precautions such as the use of safety glasses and dust masks are advised.

### LEGAL NOTICE

Ore Research & Exploration Pty Ltd has prepared and statistically evaluated the property values of this reference material to the best of its ability. The Purchaser by receipt hereof releases and indemnifies Ore Research & Exploration Pty Ltd from and against all liability and costs arising from the use of this material and information.

### **DOCUMENT HISTORY**

Revision No.	Date	Changes applied
1	21 <sup>st</sup> April, 2021	Applied minor statistical correction to Cobalt by XRF method results.
0	7 <sup>th</sup> April, 2021	First publication.

## QMS ACCREDITATION

ORE Pty Ltd is accredited to ISO 9001:2015 by Lloyd's Register Quality Assurance Ltd for its quality management system including development, manufacturing, certification and supply of CRMs.



## **CERTIFYING OFFICER**



21<sup>st</sup> April, 2021

Craig Hamlyn (B.Sc. Hons - Geology), Technical Manager - ORE P/L



### REFERENCES

Govett, G.J.S. (1983), ed. Handbook of Exploration Geochemistry, Volume 2: Statistics and Data Analysis in Geochemical Prospecting (Variations of accuracy and precision), P.O. Box 330, 1000 AH Amsterdam, The Netherlands.

ISO Guide 30:2015, Terms and definitions used in connection with reference materials.

ISO Guide 31:2015, Reference materials – Contents of certificates and labels.

ISO Guide 35:2017, Certification of reference materials - General and statistical principals.

ISO 16269:2014, Statistical interpretation of data – Part 6: Determination of statistical tolerance intervals.

ISO/TR 16476:2016, Reference Materials – Establishing and expressing metrological traceability of quantity values assigned to reference materials.

ISO 17025:2005, General requirements for the competence of testing and calibration laboratories.

Munsell Rock Color Book (2014). Rock-Color Chart Committee, Geological Society of America (GSA), Minnesota (USA).

### APPENDIX

For Cu and Co by the two sulphuric acid leaches, specific methodologies were detailed for the participating laboratories to follow:

### 5% sulphuric acid leach

- 1. Weigh  $0.500 \pm 0.002g$  of sample pulp into a clean 250 ml flask.
- 2. Add to the flask 0.5g of Sodium Sulphite (AR Grade).
- 3. Add 50 ml of approximately 55 g/l Sulphuric acid solution (prepared from a 98% pure concentrated sulphuric acid).
- 4. Put the cap on the flask and start automatic shaking. Leave the sample on continuous shaking to leach for four (4) hours.
- 5. Remove the cap and add 25 ml of hydrochloric acid.
- 6. Dilute to a final volume of 250 ml with distilled/deionised water up to the mark and mix again by inverting at least 10 times. Allow the solution to settle for 30 minutes.
- 7. The solution is now ready to be analysed by ICP or AAS.

### 10% sulphuric acid leach

- 1. Weigh  $0.500 \pm 0.002g$  of sample pulp into a clean 250 ml flask.
- 2. Add to the flask 0.5g of Sodium Sulphite (AR Grade).
- 3. Add 50 ml of approximately 110 g/l Sulphuric acid solution (prepared from a 98% pure concentrated sulphuric acid).
- 4. Put the cap on the flask and start automatic shaking. Leave the sample on continuous shaking to leach for four (4) hours.
- 5. Remove the cap and add 25 ml of hydrochloric acid.
- 6. Dilute to a final volume of 250 ml with distilled/deionised water up to the mark and mix again by inverting at least 10 times. Allow the solution to settle for 30 minutes.
- 7. The solution is now ready to be analysed by ICP or AAS.

